Focus Review Article

(NH₄)₄₂[Mo^{VI}₇₂Mo^V₆₀O₃₇₂(CH₃COO)₃₀(H₂O)₇₂] as a Heterogeneous Reusable Catalyst for Organic Reactions: Mini-Review

Ahmad Nakhaei^{a,*}, Abolghasem Davoodnia^a, Hossein Nakhaei^{b,c}

^a Department of Chemistry, Mashhad Branch, Islamic Azad University, Mashhad, Iran
 ^b Department of Physical Education and Sport science, Zahedan University of Medical Science, Zahedan, Iran
 ^c Health Promotion Research Center, Zahedan University Of Medical Sciences, Zahedan, Iran

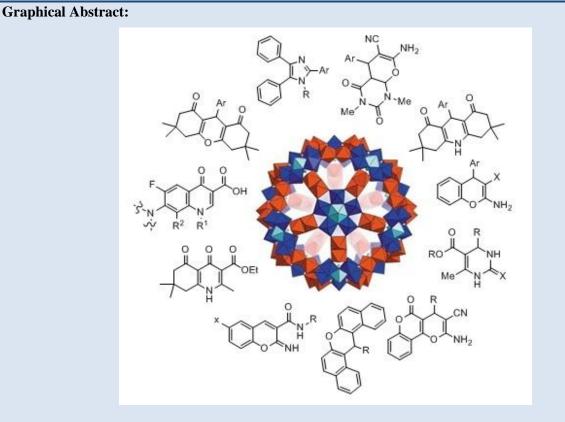


Receive Date: 7 April 2019, Revise Date: 17 May 2019, Accept Date: 28 May 2019

Abstract: Over the last decade, polyoxometalates (POMs) have attracted extensive attention as homogeneous and heterogeneous catalysts used for organic transformation. The most important feature of POMs is the possibility of the catalyst design at atomic/molecular levels. They could also be used as multifunctional catalysts, based on different metal atoms and heteroatoms in their structure, counter cations, and second structures. In this review, application of the Keplerate-type giant nanoporous isopolyoxomolybdate $(NH_4)_{42}[Mo^{VI}_{72}Mo^V_{60}O_{372}-(CH_3COO)_{30}(H_2O)_{72}]$, denoted $\{Mo_{132}\}$ was reviewed in the synthesis of many organic reactions as a heterogeneous solid acid catalyst, which significantly improved the synthesis condition of various organic reactions in the recent years from 2013 to 2019.

Key words: Polyoxometalates (POMs), Nanocatalyst, Nanoporous, Organic reactions.

DOI: 10.33945/SAMI/JCR.2019.2.5



*Corresponding author: A. Nakhaei, Email: <u>nakhaei a@yahoo.com</u>, <u>nakhaei_a@mshdiau.ac.ir</u>



Biography:



Ahmad Nakhaei was born in 1987 in Zahedan, Sistan and Baluchestan, Iran. He obtained his B.Sc. degree in applied chemistry from Sistan and Baluchestan University, Zahedan, Iran, in 2010. He received his M.Sc. degree in 2012 in organic chemistry from Payame Noor University, Mashhad, Iran, under the supervision of Dr. Hooshang Vahedi and Ph.D degree at Islamic Azad University, Mashhad, Iran, in 2015 under the supervision of Prof. Abolghasem Davoodnia. His research interests are in the area of the synthesis of heterocyclic compounds, catalysis, synthetic methodology, and computational chemistry.



Abolghasem Davoodnia was born in 1971, Mashhad, Iran. He studied chemistry at Tehran University, Tehran, Iran, where he received BSc in 1994. He received his MSc degree in organic chemistry in 1997 from Ferdowsi University of Mashhad, Mashhad, Iran, under the supervision of Professor Majid M. Heravi and completed his PhD in organic chemistry in 2002 under the supervision of Prof. Mehdi Bakavoli at the same university. Currently, he is working as a professor at the Chemistry Department, Mashhad Branch, Islamic Azad University, Mashhad, Iran. He has published over 150 peer-reviewed articles in ISI journals. His current research interest is on heterocyclic chemistry, catalysis and new synthetic methodologies.



Hossein Nakhaei was born in Zahedan, Sistan & Baluchestan (Iran) in 1977. He completed his BSc (2005) degree from Islamic Azad University, Zahedan, Iran, and MSc (2010) from Science and Research Branch University, Tehran (Iran) in physical education. At present he is pursuing his Phd degree at Birjand University (Iran) in the field of sports physiology (Biochemistry and metabolism) under the guidance of Pro. Mehdi Mogharnasi. His area of research interest is new hormones and its chemical performance. Currently he is working as a Faculty Member of Department of Physical Education and Sport science, Zahedan University of Medical Science, Zahedan, Iran, and Health Promotion Research Center, Zahedan University of Medical Sciences, Zahedan, Iran.

1. Introduction

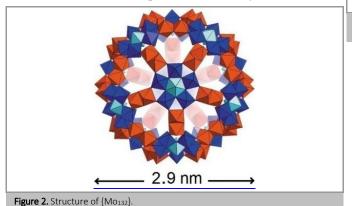
Polyoxometalates (POMs) are a large class of metal oxide cluster compounds, consisting of transition metal atoms bridged by oxygen atoms. POMs have been studied extensively because they possess interesting electronic and molecular properties, such as wide-ranging redox potentials, acidities, polarities, and solubilities. Based on their attractive properties, POMs have also been used in a variety of different various application, including, catalysis, biomedicine, magnetism, nanotechnology, and materials science [1]. There has been a growing interest during the last few years in the synthesis of nanotubularusing materials containing POMs such as POM-based titanium nanotubes [2] and POM-organic hybrid nanotubes [3]. These new types of nanotubes possess the functional properties of POMs as well as some of the key advantages associated with tubular systems, including, for example, enhanced catalytic and photochemical properties [2].

Müller *et al.* [4] reported the discovery of giant nanosized porous Keplerate-type POMs. The Keplerate and giant nanosized porous POMs possess unique features and properties that could allow them to be considered as the basis for a new area of nanochemistry and nanomaterials science [5]. These materials have also found numerous application in fundamental and applied sciences, where they have been used to model passive cation transport through membranes, as well as being evaluated in terms of their encapsulation, nanoseparation chemistry, magnetic, and optical properties [6].

As a result of our interest in the development of environmentally friendly methods for the synthesis of organic compounds using reusable catalysts [7-32], we are demanded to review previously reported evidences of the application of $\{Mo_{132}\}$ as heterogeneous solid acid catalyst in the synthesis of



various organic reactions. The {Mo₁₃₂} compound was reported for the first time by Muller and coworkers [4]. Based on theoretical calculations, a diameter of 2.9 nm was reported for this giant ball (Figure 1) [4]. The characterization of the molybdenum cluster of this material was reported for the first time by Polarz and coworkers using TEM [5]. The TEM picture image clearly showed that the clusters possessed a periodic structure with an average diameter of approximately 3 nm. This experimentally determined diameter was in good agreement with the theoretical value for the inner diameter of the ballshaped POM [4]. With attention to the high catalytic activity of {Mo132} and many other advantages reported by Muller and co-workers, in this review we wish to encourage other scientists to apply this material in the other aspects of chemistry, as well.

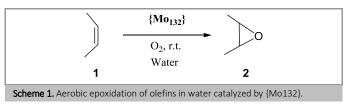


2. Application of {Mo₁₃₂} in organic transformation

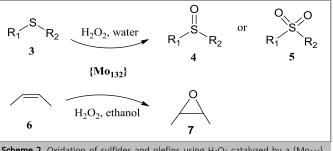
 $\{Mo_{132}\}\$ as an outstanding and heterogeneous catalyst has been used in many organic reactions. In the following parts, application of this catalyst in various organic transformations is discussed.

2.1. Olefins and sulfides oxidation

Epoxidation of olefins is an important reaction in the laboratory as well as in chemical industry [33-35], because epoxides are widely used as raw materials for epoxy resins, paints, surfactants, and are intermediates in organic syntheses [36]. Rezaeifard *et al.* [37] reported the aerobic epoxidation of olefins **1** by the aid of $\{Mo_{132}\}$ as catalyst in water at ambient temperature. All the epoxides are prepared at short reaction time and high yields (Scheme 1).



Also, Rezaeifard and co-workers reported selective oxidation of sulfides **3** to sulfoxides **4** and sulfones **5** in water and epoxidation of olefins **6** in ethanol with hydrogen peroxide catalyzed by Keplerate nanoball polyoxomolybdate $\{Mo_{132}\}$ under heterogeneous conditions (Scheme 2). The reaction has been carried out in high yields and mild situation. In addition, catalyst reused several times without any appreciable decrease in catalytic activity and selectivity [33].



Scheme 2. Oxidation of sulfides and olefins using H_2O_2 catalyzed by a $\{Mo_{132}\}$ nanoball.

2.2. Application of {Mo₁₃₂} in the synthesis of heterocyclic compounds

For the first time, in this research study, the {Mo₁₃₂} applied as heterogeneous catalyst in the synthesis of heterocyclic compounds [38]. This material improved the reaction condition in the synthesis of various heterocyclic compounds compared to the previously evidences as discussed in the following sections.

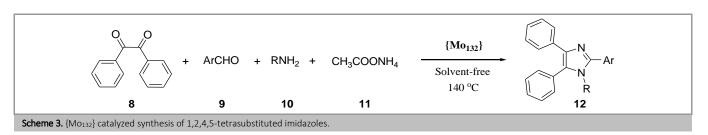
2.2.1 Imidazoles synthesis

The imidazole ring system is a nitrogen-containing substructure that plays an important role in numerous biochemical processes. This system can be found in a large number of natural products and pharmacologically active compounds [39-41]. Multisubstituted imidazoles showed interesting biological properties, including antibacterial [42], analgesic [43] and glucagon receptor antagonism [44] activity. Several substituted imidazoles have also been reported as inhibitors of p38 MAP kinase [45] and B-Raf kinase [46]. Many procedures were introduced for synthesis of these compounds [47-51]; however, they need to be improved. So, we have decided to present a synthesis methodology new for the 1.2.4.5tetrasubstituted imidazoles 12 by the reaction of Benzyl 8, aromatic aldehyde 9, primary amine 10, ammonium acetate 11, and $\{Mo_{132}\}$ as catalyst (Scheme 3) [38].

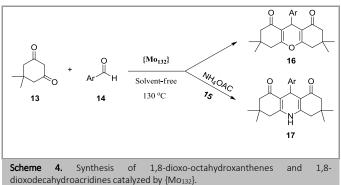
2.2.2. Acridines and xanthenes synthesis

Compounds derived from xanthenes and 1,4dihydropyridines (1,4-DHPs) are of importance as they have various biological activities including, antibacterial [52], antiinflammatory [53], antimicrobial [54], antitubercular [55], neuroprotectant [56], and insecticidal activities [57]. A number of xanthenes found uses in laser

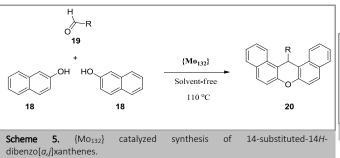




technologies [58], dyes [59], and fluorescent materials for visualization of biomolecules [60]. 1,4-DHPs are also commercially used as calcium channel blockers for the cardiovascular diseases treatment, including hypertension [61]. Based on the mentioned benefits, we presented {Mo₁₃₂} catalyzed reaction of dimedone **13**, and an aromatic aldehyde **14**, for the synthesis of 1,8-dioxo-octahydroxanthenes **16** or dimedone **13**, aromatic aldehyde **14**, and ammonium acetate **15** for the preparation of 1,8-dioxodecahydroacridines **17**. The method was very fast and the desired products were obtained only within a few seconds in high yields under solvent-free conditions at 130 °C (Scheme 4) [62].



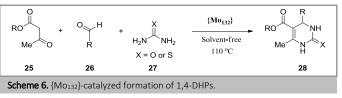
The next report of application of $\{Mo_{132}\}\$ for the preparation of xanthenes presented by our group in the synthesis of 14-substituted-14*H*-dibenzo [*a,j*]xanthenes **20** *via* a mixture of β -naphthol **18**, and aromatic/aliphatic aldehyde **19** under solvent-free condition at 110 °C for 13-18 min (Scheme 5) [63]. By comparing our procedure with previous methods [64-69], the $\{Mo_{132}\}\$ catalyst performed better for this reaction.



2.2.3. 1,4-Dihydropyridines synthesis

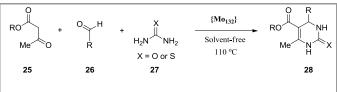
1,4-dihydropyridine plays significant roles in synthesis of valuable organic compounds that have

various biological properties [70-72]. Many synthetic protocols were developed to accelerate the rate of 1,4-DHPs reaction and to improve the yield at the presence of various catalysts [73-76]. Despite all of these useful methods, further improvement of the synthesis process was essential. Accordingly, we introduced catalytic activity of $\{Mo_{132}\}$ in the synthesis of 1,4-DHPs **24** by the Hantzsch condensation of an aldehyde **21**, ethyl acetoacetate **22**, and ammonium acetate **23**. The procedure was very fast and mild without any undesired product (scheme 6) [77].



2.2.4. 3,4-dihydropyrimidin-2(1H)-ones/thiones synthesis

3,4-dihydropyrimidin-2(1H)-one/thione (DHPM) derivatives were first synthesized by Biginelli in 1891 [78]. Many scientists presented various methods of DHPMs [79-82] reported a wide range biological activities such as antiviral, antitumor, antibacterial and anti-inflammatory properties [83-86]. Also, these compounds have emerged as the integral backbones of several calcium channel blockers [87], antihypertensive agents [88], α_{1a} -adrenergic antagonists [89], and neuropeptide antagonists [90]. With attention to all of these unique properties, we decided to report a new facile synthesis of 3,4dihydropyrimidin-2(1H)-ones/ thiones 28 via Biginelli reaction of β -ketoesters 25, aromatic aldehydes 26, urea or thiourea 27, and $\{Mo_{132}\}$ as catalyst at 110 °C for 12-19 min (Scheme 7) [91].



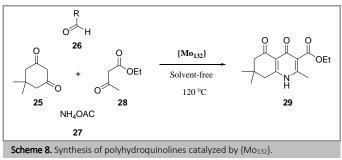
Scheme 7. $\{Mo_{132}\}$ catalyzed synthesis of DHPMs

2.2.5. Polyhydroquinolines synthesis

polyhydroquinolines synthesis has attracted a great deal of attention due to their biological and pharmacological activities [92-94]. So, we reported

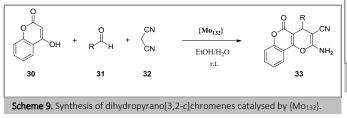


catalyzed ${Mo_{132}}$ Hantszch condensation of dimedone 25, an aldehyde 26, ammonium acetate 27, and ethyl acetoacetate 28 to prepare polyhydroquinoline 29 derivatives under solvent-free condition (Scheme 8) [95]. The presented method was fast and high yielding compared to the previously reported literatures [96-98].



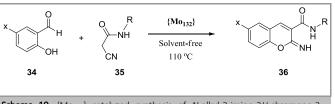
2.2.6. Pyranochromenes synthesis

Synthesis of the dihydropyrano[3,2-*c*]chromenes **33** with biological and pharmacological properties such as spasmolytic, diuretic, anticoagulant, anticancer, and anti-anaphylactic activities [99-101] is currently of a great interest. Therefore, we introduced a new synthesis method for synthesis of these compounds by using the one-pot reaction of 4-hydroxycoumarin **30**, an aldehyde **31**, malononitrile **32**, and {Mo₁₃₂} as a new catalyst (Scheme 9) [102]. This new method presented a facile and fast synthesis pathway compared to the previously reports [103-105].



2.2.7. Functionalized 2-imino-2H-chromenes synthesis

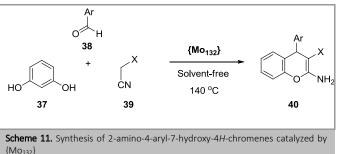
Functionalized 2-iminochromenes have been a subject of increasing interest and many of these compounds have been used as protein tyrosine kinase (PTK) inhibitors [106], anti-Alzheimer [107], antimicrobial [108], anticancer [109], and cytotoxic agents [110]. These compounds are also important intermediates in chemical synthesis [111]. The classic method for synthesis of these compounds is the reaction of salicylaldehydes with active methylene compounds prompted by catalysts such as potassium phthalimide [112], NaHCO₃ and Na₂CO₃ [113], polyethylene polyamine functionalized polyacrylonitrile fiber [114], and piperidine in the presence [115] or absence [116] of microwave irradiation. Davoodnia and coworkers reported the application of $\{Mo_{132}\}$ as catalyst in the synthesis of N-alkyl-2-imino-2Hchromene-3-carboxamides **36**. This is done by reaction of salicylaldehydes **34** with *N*-alkyl-2cyanoacetamides **35** using $\{Mo_{132}\}$ under solvent-free conditions [117]. The reaction has been carried out at elevated temperature leading to a high yield of products **36** (Scheme 10).



Scheme 10. $\{Mo_{132}\}$ catalyzed synthesis of N-alkyl-2-imino-2H-chromene-3-carboxamides.

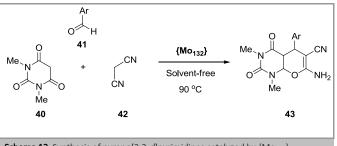
2.2.8. Functionalized 2-amino-4H-chromenes synthesis

Functionalized 2-amino-4*H*-chromenes with pharmacological and biological activities which attracted chemist's attention [118-121]. The efficient synthesis of 2-amino-4-aryl-7-hydroxy-4*H*-chromenes **40** *via* a three-component cyclocondensation between resorcinol **37**, aromatic aldehydes **38**, and ethyl cyanoacetate or malononitrile **39** in the presence of $\{Mo_{132}\}$ under solvent-free condition at 140 °C has been described by Davoodnia and co-workers (Scheme 11) [122].



2.2.9. Pyrano[2,3-d]pyrimidines synthesis

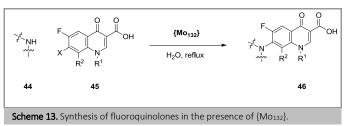
Pyrano[2,3-*d*]pyrimidines have shown pharmacological properties such as antitumor [123], cardiotonic [124-126], hepatoprotective [127], antihypertensive [128] and antibronchitic activity [129]. As shown in Scheme 12, three-component condensation reaction of 1,3-dimethylbarbituric acid, aromatic aldehydes, and malononitrile obtained pyrano[2,3-*d*]pyrimidines derivatives in high yields using catalytic effect of {Mo₁₃₂} under solvent-free conditions at 90 °C [130].



 $\label{eq:scheme 12.} Synthesis of pyrano [2, 3-d] pyrimidines catalyzed by \{Mo_{132}\}.$

2.2.10. Fluoroquinolones synthesis

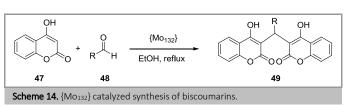
Fluoroquinolones have been a class of important of synthetic antibacterial agents which are widely used in treatment of infectious diseases [131]. These compounds act with an excellent activity against gram-negative and comparatively moderate against gram-positive bacteria [132]. Mechanism of action of these compounds is based on inhibition of an enzyme which is essential for bacterial DNA replication (called DNA gyrase) [133]. Also some fluoroquinolones possess anticancer and even anti-HIV activities [134]. Therefore, we have reported fast synthesis of various antibacterial fluoroquinolone compounds 46 by the direct amination of 7-halo-6fluoroquinolone-3-carboxylic acids 45 with variety of piperazine derivatives 44 and (4aR,7aR)-octahydro-*1H*-pyrrolo(3,4-b) pyridine **44** using $\{Mo_{132}\}$ as a catalyst in high yield under refluxing water (Scheme 13) [135].



2.3. Miscellaneous (carbon–carbon bondforming)

Carbon-carbon bond-forming reactions are organic reactions in which a new carbon–carbon bond is formed. They are important in the production of many man-made chemicals such as pharmaceuticals and plastics [136]. Some examples of reactions which form carbon-carbon bonds are aldol reactions [137], Diels-Alder reaction [138], the addition of a Grignard reagent to a carbonyl group [139], a Heck reaction [140], a Michael reaction [141] and a Wittig reaction [142].

Coumarins are a large group of heterocycles with diverse and interesting biological activities [143-145]. These compounds are reported to possess significant anticoagulant [146], insecticidal [147], antihelminthic [148], hypnotic [149], antifungal [150], and HIV protease inhibition activities [151]. Biscoumarins, the bridge substituted dimers of 4-hydroxycoumarin, have enormous potential as anticoagulants [152]. A number of biscoumarins have also been found to be urease inhibitors [153]. Therefore developing methods of biscoumarin synthesis is important in the field of organic chemistry. We found that $\{Mo_{132}\}$ is a useful catalyst for the synthesis of biscoumarins 49 by the mixture of 4-hydroxycoumarin 47, aromatic or aliphatic aldehyde 48 in ethanol at reflux temperature as shown in Scheme 14 [154].



3. Conclusion

This review presented an overview of typical applications for the Keplerate-type giant nanoporous isopolyoxomolybdate $(NH_4)_{42}[MoVI_{72}MoV_{60}O_{372}-(CH_3COO)_{30}(H_2O)_{72}]$, denoted $\{Mo_{132}\}$, in multicomponent reactions. We found $\{Mo_{132}\}$ as a very important green catalyst due to its stability, high solubility in water, non-toxicity, reusability, ease of handling, inexpensiveness, and high availability which enable this material to catalyze various transformations in the organic chemistry.

Acknowledgement

The authors are thankful to the Islamic Azad University, Mashhad Branch for its financial support.

References

- [1] Müller, A., Peters, F., Pope, M. T., & Gatteschi, D. (1998). Polyoxometalates: very large clusters nanoscale magnets. *Chemical Reviews*, 98, 239-272.
- [2] Xie, Y. (2006). Photoelectrochemical reactivity of a hybrid electrode composed of polyoxophosphotungstate encapsulated in titania nanotubes. *Advanced Functional Materials*, 16, 1823-1831.
- [3] Ma, Z., Liu, Q., Cui, Z.-M., Bian, S.-W., & Song, W.-G. (2008). Parallel array of Pt/polyoxometalates composite nanotubes with stepwise inside diameter control and its application in catalysis. *The Journal of Physical Chemistry C*, 112, 8875-8880.
- [4] Müller, A., Krickemeyer, E., Bögge, H., Schmidtmann, M., & Peters, F. (1998). Organizational forms of matter: an inorganic super fullerene and keplerate based on molybdenum oxide. *Angewandte Chemie International Edition*, 37, 3359-3363.
- [5] Polarz, S., Smarsly, B., Göltner, C., & Antonietti, M. (2000). The Interplay of Colloidal Organization and Oxo-Cluster Chemistry: Polyoxometalate–Silica Hybrids—Materials with a Nanochemical Function. Advanced Materials, 12, 1503-1507.
- [6] Greedan, J. E. (**2001**). Geometrically frustrated magnetic materialsBasis of a presentation given at Materials Discussion No. 3, 26–29



September, 2000, University of Cambridge, UK. *Journal of Materials Chemistry*, 11, 37-53.

- [7] Nakhaei, A., Farsinejad, S., & Ramezani, S.
 (2017). Use of Nano Magnetic Zirconia Phosphoric Acid as an Efficient and Recyclable Catalyst for the Clean Synthesis of Some Important Quinolone Carboxylic Acid Derivatives. *Current Green Chemistry*, 4, 130-136.
- [8] Nakhaei, A. (2017). Synthesis of thiazole derivatives using magnetic nano zirconia– sulfuric acid as an efficient and recyclable catalyst in water. *Russian Journal of General Chemistry*, 87, 1850-1856.
- [9] Nakhaei, A., & Yadegarian, S. (2017). Synthesis of tetrahydrobenzo [a] xanthene-11-one derivatives using ZrO2–SO3H as highly efficient recyclable nano-catalyst. Journal of Applied Chemical Research, 11, 72-83.
- [10] Nakhaei, A., & ZohrehNakhaei (2017). Synthesis of carbamatoalkyl naphthols using Fe3O4@ Zro2-SO3H as highly efficient and magnetically recyclable nanocatalyst. *Heterocyclic Letters*, 7, 565-572.
- [11] Nakhaei, A., Hosseininasab, N., & Yadegarian, S. (2017). Synthesis of 1, 4dihydropyridine derivatives using nanozirconia sulfuric acid as highly efficient recyclable catalyst. *Heterocyclic Letters*, 7, 81-90.
- [12] Nakhaei, A., Ramezani, S., Shams-Najafi, S. J., & Farsinejad, S. (2018). Nano-Fe3O4@ ZrO2-SO3H as Highly Efficient Recyclable Catalyst for the Green Synthesis of Fluoroquinolones. *Letters in Organic Chemistry*, 15, 739-746.
- [13] Nakhaei, A. (2018). Nano-Fe3O4@ ZrO2-H3PO4 as an Efficient Recyclable Catalyst for the Neat Preparation of Thiazole Derivatives in Ordinary or Magnetized Water. *Current Catalysis*, 7, 72-78.
- [14] Nakhaei, A. (2018). Nano-Fe3O4@ ZrO2 supported phosphomolybdic acid-catalyzed synthesis of 3-aminoalkylated indoles. *Heterocyclic Letters*, 8, 579-586.
- [15] Nakhaei, A., & Ramezani, S. (2017). Nano magnetic zirconia phosphoric acid as an efficient and recyclable catalyst for the clean synthesis of biscoumarins. *Heterocyclic Letters*, 7, 1035-1043.
- [16] Nakhaei, A., Davoodnia, A., Yadegarian, S., & Tavakoli-Hoseini, N. (2016). Metal oxide nanoparticles as reusable

heterogeneous catalysts in the synthesis of 1, 4-dihydropyridine derivatives via solvent-free Hantzsch reaction: A comparative study. *Iranian Journal of Organic Chemistry*, 8, 1919-1927.

- [17] Nakhaei, A., & Nakhaei, H. (2018). Fe3O4@GO-Pr-SO3H as an efficient and recyclable catalyst for the synthesis of pyridine dicarbonitriles. *Heterocyclic Letters*, 8, 27-33.
- [18] Nakhaei, A., Shojaee, S., Yaghoobi, E., & Ramezani, S. (2017). Fast and green synthesis of 3, 4-dihydropyrimidin-2 (1h)ones and-thiones using nanometasilica disulfuric acid as recyclable catalyst in water. *Heterocyclic Letters*, 7, 323-331.
- [19] Nakhaei, A., Morsali, A., & Davoodnia, A.
 (2017). An efficient green approach to aldol and cross-aldol condensations of ketones with aromatic aldehydes catalyzed by nanometasilica disulfuric acid in water. *Russian Journal of General Chemistry*, 87, 1073-1078.
- [20] Nakhaei, A., Davoodnia, A., & Yadegarian, S. (2018). An Efficient Green Approach for the Synthesis of Fluoroquinolones Using Nano Zirconia Sulfuric Acid as Highly Efficient Recyclable Catalyst in two Forms of Water. *Iranian Journal of Chemistry and Chemical Engineering*, 37, 33-42.
- [21] Nakhaei, A. (**2017**). Covalently bonded sulfonic acid magnetic graphene oxide promoted synthesis of 1, 2, 4, 5tetrasubstituted imidazoles. *Heterocyclic Letters*, 7, 967-973.
- [22] Nakhaei, A., Davoodnia, A., & Morsali, A.
 (2018). Computational Study of Regioselective Synthesis of Triflylpyrazole by Cycloaddition Reaction between Diphenyl Hydrazonoyl Chloride and Phenyl Triflyl Acetylene. *Russian Journal of Physical Chemistry A*, 92, 271-279.
- [23] Nakhaei, A., & Nakhaei, Z. (2017). Carbonbased solid acid as a highly efficient recyclable catalyst for the synthesis of biscoumarins in water. *Heterocyclic Letters*, 7, 605-611.
- [24] Nakhaei, A., Davoodnia, A., & Yadegarian, S. (2018). Application of ZrO2–SO3H as highly efficient recyclable nano-catalyst for the green synthesis of fluoroquinolones as potential antibacterial. *Iranian Chemical Communication*, 6, 6-15.
- [25] Nakhaei, A., Davoodnia, A., & Yadegarian,S. (2016). Application of Metal Oxide Nanoparticles as ReusableHeterogeneous



Catalysts in the Synthesis of 1, 8-Dioxodecahydroacridines (A Comparative Study). *Heterocyclic Letters*, 6, 601-608.

- [26] Nakhaei, A., Tousi, A. T., Shojaee, S., & Yaghoobi, E. (2017). Another application of zirconia sulfuric acid as highly efficient recyclable nano-catalyst for selective crossaldol condensations of ketones with aromatic aldehydes in water. *Heterocyclic Letters*, 7, 259-266.
- [27] Fazlinezhad, M., Nakhaei, A., Eshghi, H., & Saadatmandzadeh, M. (2019). Synthesis and molecular docking of novel N-((2chloroquinolin-3-yl) methylene)-4methylbenzenamine derivatives as anti-HIV-1 reverse transcriptase inhibitors. *Iranian Chemical Communication*, 7, 181-192.
- [28] Yadegarian, S., Davoodnia, A., & Nakhaei, A. (2015). Solvent-free synthesis of 1, 2, 4, 5-tetrasubstituted imidazoles using nano Fe3O4@ SiO2-OSO3H as a stable and magnetically recyclable heterogeneous catalyst. Oriental Journal of Chemistry, 31, 573-579.
- [29] Davoodnia, A., Nakhaei, A., Basafa, S., & Tavakoli-Hoseini, N. (2018). Investigating effect of cerium (IV) sulfate tetrahydrate as reusable and heterogeneous catalyst for the one-pot multicomponent synthesis of polyhydroquinolines. Advanced Journal of Chemistry-Section A, 1, 96-104.
- [30] Davoodnia, A., Yadegarian, S., Nakhaei, A., & Tavakoli-Hoseini, N. (2016). A comparative study of TiO 2, Al 2 O 3, and Fe 3 O 4 nanoparticles as reusable heterogeneous catalysts in the synthesis of tetrahydrobenzo [a] xanthene-11-ones. *Russian Journal of General Chemistry*, 86, 2849-2854.
- [31] Nakhaei, A., & Nakhaei, Z. (2017). Catalytic activity of ZrO2–SO3H as highly efficient recyclable nano-catalyst for the synthesis of tetrahydrobenzo [b] pyrans. *Iranian Journal of Organic Chemistry*, 9, 2135-2144.
- [32] Moghimi, A., & Yari, M. (**2019**). Review of procedures involving separation and Solid Phase Extraction for the determination of cadmium using spectrometric techniques. *Journal of Chemical Reviews*, 1, 1-18.
- [33] Rezaeifard, A., Haddad, R., Jafarpour, M., & Hakimi, M. (2014). {Mo132} nanoball as an efficient and cost-effective catalyst for sustainable oxidation of sulfides and olefins

with hydrogen peroxide. ACS Sustainable Chemistry & Engineering, 2, 942-950.

- [34] Kupwade, R. V. (2019). A Concise Review on Synthesis of Sulfoxides and Sulfones with Special Reference to Oxidation of Sulfides. *Journal of Chemical Reviews*, 1, 99-113.
- [35] Nirmala, G. S., & Muruganandam, L. (2019).
 Hydrodynamics in a Liquid Solid
 Circulating Fluidized Bed–A Review.
 Journal of Chemical Reviews, 1, 114-129.
- [36] Grosso-Giordano, N. A., Schroeder, C., Okrut, A., Solovyov, A., Schöttle, C., Chassé, W., Marinković, N. a., Koller, H., Zones, S. I., & Katz, A. (2018). Outer-sphere control of catalysis on surfaces: A comparative study of Ti (IV) single-sites grafted on amorphous versus crystalline silicates for alkene epoxidation. Journal of the American Chemical Society, 140, 4956-4960.
- [37] Rezaeifard, A., Haddad, R., Jafarpour, M., & Hakimi, M. (2013). Catalytic epoxidation activity of keplerate polyoxomolybdate nanoball toward aqueous suspension of olefins under mild aerobic conditions. *Journal of the American Chemical Society*, 135, 10036-10039.
- [38] Nakhaei, A., & Davoodnia, A. (2014).
 Application of a Keplerate type giant nanoporous isopolyoxomolybdate as a reusable catalyst for the synthesis of 1, 2, 4, 5-tetrasubstituted imidazoles. *Chinese Journal of Catalysis*, 35, 1761-1767.
- [39] Laufer, S. A., Zimmermann, W., & Ruff, K. J. (2004). Tetrasubstituted imidazole inhibitors of cytokine release: probing substituents in the N-1 position. *Journal of Medicinal Chemistry*, 47, 6311-6325.
- [40] Momahed Heravi, M., Karimi, N., & Pooremami, S. (2019). One-Pot Three Components Synthesis of 2,4,5-Triaryl-Imidazoles Catalyzed by Caro's Acid-Silica Gel Under Solvent–Free Condition. Advanced Journal of Chemistry-Section A, 2, 73-78.
- [41] Alizadeh, R., & Ghazinia, N. (2019). Synthesis, Experimental and Theoretical Characterization of Co (III) Complexes of 2-Hydroxinaphthaldehyde. Advanced Journal of Chemistry-Section A, 2, 184-189.
- [42] Antolini, M., Bozzoli, A., Ghiron, C., Kennedy, G., Rossi, T., & Ursini, A. (1999). Analogues of 4, 5-bis (3, 5dichlorophenyl)-2-trifluoromethyl-1Himidazole as potential antibacterial agents.



Bioorganic & Medicinal Chemistry Letters, 9, 1023-1028.

- [43] Uçucu, Ü., Karaburun, N. G., & Işikdağ, İ.
 (2001). Synthesis and analgesic activity of some 1-benzyl-2-substituted-4, 5-diphenyl-1H-imidazole derivatives. *Il Farmaco*, 56, 285-290.
- [44] Chang, L. L., Sidler, K. L., Cascieri, M. A., de Laszlo, S., Koch, G., Li, B., MacCoss, M., Mantlo, N., O'Keefe, S., & Pang, M. (2001). Substituted imidazoles as glucagon receptor antagonists. *Bioorganic & Medicinal Chemistry Letters*, 11, 2549-2553.
- [45] Murry, J. A. (2003). Synthetic methodology utilized to prepare substituted imidazole p38 MAP kinase inhibitors. Current Opinion in Drug Discovery & Development, 6, 945-965.
- [46] Takle, A. K., Brown, M. J., Davies, S., Dean, D. K., Francis, G., Gaiba, A., Hird, A. W., King, F. D., Lovell, P. J., & Naylor, A. (2006). The identification of potent and selective imidazole-based inhibitors of B-Raf kinase. *Bioorganic & Medicinal Chemistry Letters*, 16, 378-381.
- [47] Davoodnia, A., Heravi, M. M., Safavi-Rad, Z., & Tavakoli-Hoseini, N. (2010). Green, one-pot, solvent-free synthesis of 1, 2, 4, 5tetrasubstituted imidazoles using a Brønsted acidic ionic liquid as novel and reusable catalyst. Synthetic Communications®, 40, 2588-2597.
- [48] Emrani, A., Davoodnia, A., & Tavakoli-Hoseini, N. (2011). Alumina supported ammonium dihydrogenphosphate (NH 4 H 2 PO 4/Al 2 O 3): Preparation, characterization and its application as catalyst in the synthesis of 1, 2, 4, 5-tetrasubstituted imidazoles. Bulletin of the Korean Chemical Society, 32, 2385-2390.
- [49] Tavakoli-Hoseini, N., & Davoodnia, A. (2011). Carbon-Based Solid Acid as An Efficient and Reusable Catalyst for One-Pot Synthesis of Tetrasubstituted Imidazoles under Solvent-Free Conditions. *Chinese* Journal of Chemistry, 29, 203-206.
- [50] Sadeghi, B., Mirjalili, B. B. F., & Hashemi, M. M. (2008). BF3 · SiO2: an efficient reagent system for the one-pot synthesis of 1, 2, 4, 5-tetrasubstituted imidazoles. *Tetrahedron Letters*, 49, 2575-2577.
- [51] Karimi, A. R., Alimohammadi, Z., Azizian, J., Mohammadi, A. A., & Mohammadizadeh, M. (2006). Solvent-free synthesis of tetrasubstituted imidazoles on silica

gel/NaHSO4 support. *Catalysis Communications*, 7, 728-732.

- [52] Sirisha, K., Bikshapathi, D., Achaiah, G., & Reddy, V. M. (2011). Synthesis, antibacterial and antimycobacterial activities of some new 4-aryl/heteroaryl-2, 6-dimethyl-3, 5-bis-N-(aryl)-carbamoyl-1, 4-dihydropyridines. *European Journal of Medicinal Chemistry*, 46, 1564-1571.
- [53] Poupelin, J., Saint-Ruf, G., Foussard-Blanpin, O., Narcisse, G., Uchida-Ernouf, G., & Lacroix, R. (1978). H4SiW12O40 catalyzed one-Pot synthesis of 12-Aryl-8, 9, 10, 12tetrahydrobenzo [a] xanthen-11-ones under solvent-free conditions. *European Journal* of Medicinal Chemistry, 13, 67.
- [54] Murthy, Y., Rajack, A., Ramji, M. T., Praveen, C., & Lakshmi, K. A. (2012). Design, solvent free synthesis, and antimicrobial evaluation of 1, 4 dihydropyridines. *Bioorganic & Medicinal Chemistry Letters*, 22, 6016-6023.
- [55] Trivedi, A., Dodiya, D., Dholariya, B., Kataria, V., Bhuva, V., & Shah, V. (2011).
 Synthesis and Biological Evaluation of Some Novel 1, 4-Dihydropyridines as Potential AntiTubercular Agents. *Chemical Biology & Drug Design*, 78, 881-886.
- [56] Klusa, V. (**1995**). Cerebrocrast. Neuroprotectant, cognition enhancer. *Drugs* of the Future, 20, 135-138.
- [57] Sun, C., Chen, Y., Liu, T., Wu, Y., Fang, T., Wang, J., & Xing, J. (2012). cis-Nitenpyram Analogues Containing 1, 4-Dihydropyridine: Synthesis, Insecticidal Activities, and Molecular Docking Studies. *Chinese Journal of Chemistry*, 30, 1415-1422.
- [58] Pohlers, G., Scaiano, J., & Sinta, R. (**1997**). A novel photometric method for the determination of photoacid generation efficiencies using benzothiazole and xanthene dyes as acid sensors. *Chemistry of Materials*, 9, 3222-3230.
- [59] Hilderbrand, S. A., & Weissleder, R. (2007). One-pot synthesis of new symmetric and asymmetric xanthene dyes. *Tetrahedron Letters*, 48, 4383-4385.
- [60] Knight, C. G., & Stephens, T. (1989). Xanthene-dye-labelled phosphatidylethanolamines as probes of interfacial pH. Studies in phospholipid vesicles. *Biochemical Journal*, 258, 683-687.
- [61] Furuta, T., Shibata, S., Kodama, I., & Yamada, K. (1983). Cardiovascular effects



of FR34235, a new dihydropyridine slow channel blocker, in isolated rabbit myocardium and aorta. *Journal of Cardiovascular Pharmacology*, 5, 836-841.

- [62] Nakhaei, A., Davoodnia, A., & Morsali, A.
 (2015). Extraordinary catalytic activity of a Keplerate-type giant nanoporous isopolyoxomolybdate in the synthesis of 1, 8-dioxo-octahydroxanthenes and 1, 8-dioxodecahydroacridines. Research on Chemical Intermediates, 41, 7815-7826.
- [63] Nakhaei, A., & Yadegarian, S. (2017). An efficient synthesis of 14-substituted-14Hdibenzo [a, j] xanthene derivatives promoted by a nano isopolyoxomolybdate under thermal and solvent-free conditions. *Iranian Journal of Organic Chemistry*, 9, 2057-2065.
- [64] Rashedian, F., Saberi, D., & Niknam, K.
 (2010). Silica-Bonded N-Propyl Sulfamic Acid: A Recyclable Catalyst for the Synthesis of 1, 8-Dioxodecahydroacridines, 1, 8-Dioxooctahydroxanthenes and Quinoxalines. Journal of the Chinese Chemical Society, 57, 998-1006.
- [65] Niknam, K., Panahi, F., Saberi, D., & Mohagheghnejad, M. (2010). Silica-bonded S-sulfonic acid as recyclable catalyst for the synthesis of 1. 8-dioxodecahydroacridines 8-dioxo-1. and octahydroxanthenes. Journal of Heterocyclic Chemistry, 47, 292-300.
- [66] Dabiri, М., Baghbanzadeh, М., & (2008).Arzroomchilar, E. 1-Methylimidazolium triflouroacetate ([Hmim] TFA): An efficient reusable acidic ionic liquid for the synthesis of 1, 8-dioxooctahydroxanthenes 8-dioxoand 1. decahydroacridines. Catalysis Communications, 9, 939-942.
- [67] Shaterian, H. R., Ghashang, M., & Mir, N. (2007). Aluminium hydrogensulfate as an efficient and. *Arkivoc*, 15, 1-10.
- [68] Sen, R. N., & Sarkar, N. N. (**1925**). The condensation of primary alcohols with resorcinol and other hydroxy aromatic compounds. *Journal of the American Chemical Society*, 47, 1079-1091.
- [69] Van Allan, J. A., Giannini, D. D., & Whitesides, T. H. (1982). Dibenzoxanthene derivatives and related products from. beta.-naphthol and aldehydes or acetals. *The Journal of Organic Chemistry*, 47, 820-823.

- [70] Cooper, K., Fray, M. J., Parry, M. J., Richardson, K., & Steele, J. (1992). 1, 4-Dihydropyridines as antagonists of platelet activating factor. 1. Synthesis and structure-activity relationships of 2-(4heterocyclyl) phenyl derivatives. Journal of Medicinal Chemistry, 35, 3115-3129.
- [71] Triggle, D. J. (**2007**). Calcium channel antagonists: Clinical uses—Past, present and future. *Biochemical Pharmacology*, 74, 1-9.
- [72] Klimaviciusa, L., Klusa, V., Duburs, G., Kaasik, A., Kalda, A., & Zharkovsky, A.
 (2007). Distinct effects of atypical 1,4dihydropyridines on 1-methyl-4phenylpyridinium-induced toxicity. *Cell Biochemistry and Function*, 25, 15-21.
- [73] Zolfigol, M. A., Salehi, P., Khorramabadi-Zad, A., & Shayegh, M. (2007). Iodinecatalyzed synthesis of novel Hantzsch Nhydroxyethyl 1, 4-dihydropyridines under mild conditions. *Journal of Molecular Catalysis A: Chemical*, 261, 88-92.
- [74] Jahanbin, B., Davoodnia, A., Behmadi, H., & Tavakoli-Hoseini, N. (2012). Polymer support immobilized acidic ionic liquid: Preparation and its application as catalyst in the synthesis of Hantzsch 1, 4dihydropyridines. Bulletin of the Korean Chemical Society, 33, 2140-2144.
- [75] Wang, X., Gong, H., Quan, Z., Li, L., & Ye, H. (2011). One-Pot, Three-Component Synthesis of 1, 4-Dihydropyridines in PEG-400. Synthetic Communications, 41, 3251-3258.
- [76] Kumar, A., Maurya, R. A., Sharma, S., Kumar, M., & Bhatia, G. (2010). Synthesis and biological evaluation of N-aryl-1,4dihydropyridines as novel antidyslipidemic and antioxidant agents. *European Journal* of Medicinal Chemistry, 45, 501-509.
- [77] Nakhaei, A., Yadegarian, S., & Davoodnia, A. (2016). Efficient and rapid hantzsch synthesis of1, 4-dihydropyridines using a nano isopolyoxomolybdate as a reusable catalyst under solvent-free condition. *Heterocyclic Letters*, 6, 329-339.
- [78] Biginelli, P. (**1891**). Ueber aldehyduramide des acetessigäthers. *Berichte der Deutschen Chemischen Gesellschaft*, 24, 1317-1319.
- [79] Kalita, H. R., & Phukan, P. (2007). CuI as reusable catalyst for the Biginelli reaction. *Catalysis Communications*, 8, 179-182.
- [80] Heravi, M. M., Asadi, S., & Lashkariani, B. M. (2013). Recent progress in asymmetric

Biginelli reaction. *Molecular Diversity*, 17, 389-407.

- [81] Rodríguez-Domínguez, J. C., Bernardi, D., & Kirsch, G. (2007). ZrCl4 or ZrOCl2 under neat conditions: optimized green alternatives for the Biginelli reaction. *Tetrahedron Letters*, 48, 5777-5780.
- [82] Kamble, V., Atkore, S., Pisal, P., Sadaf, M., & Thakre, R. V. (2016). Tetrabutylammonium bromide-Cesium carbonate: new reagent system for the synthesis of substituted pyridines at room temperature. *Quarterly Iranian Chemical Communication*, 4, 186-197.
- [83] Ma, Y., Qian, C., Wang, L., & Yang, M. (2000). Lanthanide triflate catalyzed Biginelli reaction. One-pot synthesis of dihydropyrimidinones under solvent-free conditions. *The Journal of Organic Chemistry*, 65, 3864-3868.
- [84] Hu, E. H., Sidler, D. R., & Dolling, U.-H. (1998). Unprecedented catalytic three component one-pot condensation reaction: an efficient synthesis of 5-alkoxycarbonyl-4-aryl-3, 4-dihydropyrimidin-2 (1H)-ones. *The Journal of Organic Chemistry*, 63, 3454-3457.
- [85] Kappe, C. O., Fabian, W. M., & Semones, M. A. (1997). Conformational analysis of 4-aryl-dihydropyrimidine calcium channel modulators. A comparison of ab initio, semiempirical and X-ray crystallographic studies. *Tetrahedron*, 53, 2803-2816.
- [86] Nasehi, P., Kiasat, A., & Mohammadi, M. K. (2014). Ag nanoparticle/melamine sulfonic acid supported on silica gel as an efficient catalytic system for synthesis of dihydropyrimidin thiones. *Iranian Chemical Communication*, 2, 180-186.
- [87] Farhadi, A., Takassi, M. A., & Hejazi, L.
 (2017). One-pot synthesis of 2-oxo-1, 2, 3, 4-tetrahydropyrimidines using homogeneous catalyst under solvent-free conditions. *Iranian Chemical Communication*, 5, 35-41.
- [88] Dashtizadeh, M., Khalili, M., Reghbat, F., Abdi, E., Bahadori, Z., Sadripour, Z., Zare, A., Didehban, K., & Sajadikhah, S. S.
 (2019). N1, N1, N2, N2-Tetramethyl-N1, N2-bis (sulfo) ethane-1, 2-diaminium chloride as a highly efficient catalyst for synthesis of some nitrogen-and oxygencontaining heterocyclic compounds. *Iranian Chemical Communication*, 7, 257-270.

- [89] Azimi, S., & Hariri, M. (2016). Solvent-free and one-pot Biginelli synthesis of 3, 4dihydropyrimidin-2 (1H)-ones and 3, 4dihydropyrimidin-2 (1H)-thiones using ionic liquid N, N-diethyl-Nsulfoethanammonium chloride {[Et3N-SO3H] Cl} as a green catalyst. Quarterly Iranian Chemical Communication, 4, 13-20.
- [90] Rezaee Nezhad, E., Abbasi, Z., Rahimi Moghaddam, M., & Attaei, M. A. (2013). Ni2+ supported on hydroxyapatite-core@ shell γ-Fe2O3 nanoparticles as new and green catalyst for the synthesis of 3, 4dihydropyrimidin-2 (1H)-ones under solvent-free condition. *Quarterly Iranian Chemical Communication*, 1, 35-42.
- [91] Nakhaei, A., Davoodnia, A., & Yadegarian, S. (2016). Nano isopolyoxomolybdate catalyzed Biginelli reaction for one-pot synthesis of 3, 4-dihydropyrimidin-2 (1H)-ones and 3, 4-dihydropyrimidin-2 (1H)-thiones under solvent-free conditions. *Russian Journal of General Chemistry*, 86, 2870-2876.
- [92] Zare, A., Dashtizadeh, M., & Merajoddin, M. (2015). Melamine trisulfonic acid as a highly efficient catalyst for the synthesis of polyhydroquinolines under solvent-free conditions. *Quarterly Iranian Chemical Communication*, 3, 208-217.
- [93] Somwanshi, A., Pandit, Y. B., Gholap, A., Ghogare, R., & Pandit, S. (2017). LaCl3. 7H20: An efficient catalyst for one-pot multi-component synthesis of 1. 4polyhydroquinoline derivatives through unsymmetrical Hantzsch reaction. Quarterly Iranian Chemical Communication, 5, 293-300.
- [94] Davoodnia, A., Khashi, M., & Tavakoli-Hoseini, N. (2013). Tetrabutylammonium hexatungstate [TBA] 2 [W6O19]: Novel and reusable heterogeneous catalyst for rapid solvent-free synthesis of polyhydroquinoline via unsymmetrical Hantzsch reaction. Chinese Journal of Catalysis, 34, 1173-1178.
- [95] Davoodnia, A., & Nakhaei, A. (2016). Fast and Solvent-Free **Svnthesis** of Polyhydroquinolines Catalyzed by а Keplerate Type Giant Nanoporous Isopolyoxomolybdate as a Reusable Catalyst. Synthesis and Reactivity in Inorganic, Metal-Organic, and Nano-Metal Chemistry, 46, 1073-1080.



- [96] Heydari, A., Khaksar, S., Tajbakhsh, M., & Bijanzadeh, H. R. (2009). One-step, synthesis of Hantzsch esters and polyhydroquinoline derivatives in fluoro alcohols. *Journal of Fluorine Chemistry*, 130, 609-614.
- [97] Heravi, M. M., Bakhtiari, K., Javadi, N. M., Bamoharram, F. F., Saeedi, M., & Oskooie, H. A. (2007). K7 [PW11CoO40]catalyzed one-pot synthesis of polyhydroquinoline derivatives via the Hantzsch three component condensation. Journal Molecular Catalysis of A: Chemical, 264, 50-52.
- [98] Tajbakhsh, M., Alaee, E., Alinezhad, H., Khanian, M., Jahani, F., Khaksar, S., Rezaee, P., & Tajbakhsh, M. (2012). Titanium dioxide nanoparticles catalyzed synthesis of Hantzsch esters and polyhydroquinoline derivatives. *Chinese Journal of Catalysis*, 33, 1517-1522.
- [99] Foye, W. (**1991**). Prinicipi di Chemico Farmaceutica Piccin. *Padova, Italy*, 416,
- [100] Motamedi, R., Rezanejade Bardajee, G., & Shakeri, S. (2017). Cu (II)-Schiff base/SBA-15 as an efficient catalyst for synthesis of chromeno [4', 3'-b] pyrano [6, 5-b] quinoline derivatives. *Iranian Chemical Communication*, 5, 442-448.
- [101] Motamedi, R., Ebrahimi, F., & Rezanejade Bardajee, G. (2019). Cu (II)-Schiff Base/SBA-15 as an efficient catalyst for synthesis of benzopyrano [3, 2-c] chromene-6, 8-dione derivatives. Asian Journal of Green Chemistry, 3, 22-33.
- [102] Rohaniyan, M., Davoodnia, A., & Nakhaei, A. (2016). Another application of (NH4) 42
 [MoVI72MoV60O372 (CH3COO) 30 (H2O) 72] as a highly efficient recyclable catalyst for the synthesis of dihydropyrano
 [3, 2-c] chromenes. Applied Organometallic Chemistry, 30, 626-629.
- [103] Maghsoodlou, M. T., Hazeri, N., Lashkari, M., Shahrokhabadi, F. N., Naghshbandi, B., Kazemi-doost, M. S., Rashidi, M., Mir, F., Kangani, M., & Salahi, S. (2015). Saccharose as a new, natural, and highly efficient catalyst for the one-pot synthesis of 4, 5-dihydropyrano [3, 2-c] chromenes, 2-amino-3-cyano-4H-chromenes, á1, 8dioxodecahydroacridine, and 2-substituted benzimidazole derivatives. *Research on Chemical Intermediates*, 41, 6985-6997.
- [104] Heravi, M. M., Jani, B. A., Derikvand, F., Bamoharram, F. F., & Oskooie, H. A. (2008). Three component, one-pot synthesis

of dihydropyrano [3, 2-c] chromene derivatives in the presence of H6P2W18O62· 18H2O as a green and recyclable catalyst. *Catalysis Communications*, 10, 272-275.

- [105] Khoobi, M., Alipour, M., Moradi, A., Sakhteman, A., Nadri, H., Razavi, S. F., Ghandi, M., Foroumadi, A., & Shafiee, A.
 (2013). Design, synthesis, docking study and biological evaluation of some novel tetrahydrochromeno [3', 4': 5, 6] pyrano [2, 3-b] quinolin-6 (7H)-one derivatives against acetyl-and butyrylcholinesterase. *European Journal of Medicinal Chemistry*, 68, 291-300.
- [106] Burke Jr, T. R., Lim, B., Marquez, V. E., Li, Z. H., Bolen, J. B., Stefanova, I., & Horak, I. D. (1993). Bicyclic compounds as ringconstrained inhibitors of protein-tyrosine kinase p56lck. *Journal of Medicinal Chemistry*, 36, 425-432.
- [107] Edraki, N., Firuzi, O., Foroumadi, A., Miri, R., Madadkar-Sobhani, A., Khoshneviszadeh, M., & Shafiee. A. Phenylimino-2H-chromen-3-(2013).carboxamide derivatives as novel small inhibitors of molecule β -secretase (BACE1). **Bioorganic** k Medicinal Chemistry, 21, 2396-2412.
- [108] Soliman, M. H., Mohamed, G. G., & Elgemeie, G. H. (2016). Novel synthesis of 2-imino-2H-chromene-3-carboximide metal complexes. *Journal of Thermal Analysis* and Calorimetry, 123, 583-594.
- [109] Kaur Gill, R., Kumari, J., & Bariwal, J. (2017). New 2-imino-2H-chromene-3 (Naryl) carboxamides as potential cytotoxic agents. Anti-Cancer Agents in Medicinal Chemistry (Formerly Current Medicinal Chemistry-Anti-Cancer Agents), 17, 85-92.
- [110] Edraki, N., Iraji, A., Firuzi, O., Fattahi, Y., Mahdavi, M., Foroumadi, A., Khoshneviszadeh, M., Shafiee, A., & Miri, R. (2016). 2-Imino 2H-chromene and 2-(phenylimino) 2H-chromene 3-aryl carboxamide derivatives as novel cytotoxic agents: synthesis, biological assay, and molecular docking study. Journal of the Iranian Chemical Society, 13, 2163-2171.
- [111] Helal, M. H., Ali, E.-H., Gameel, A., Ali, A.
 A., & Ammar, Y. A. (2010). One-step synthesis of chromene-3-carboxamide, bis-chromene, chromeno [3, 4-c] pyridine and bischromeno [3, 4-c] pyridine derivatives for antimicrobial evaluation. *Journal of Chemical Research*, 34, 465-469.

- [112] Kiyani, H., & Daroonkala, M. D. (**2015**). A cost-effective and green aqueous synthesis of 3-substituted coumarins catalyzed by potassium phthalimide. *Bulletin of the Chemical Society of Ethiopia*, 29, 449-456.
- [113] Areias, F., Costa, M., Castro, M., Brea, J., Gregori-Puigjané, E., Proença, M. F., Mestres, J., & Loza, M. I. (2012). New chromene scaffolds for adenosine A2A receptors: Synthesis, pharmacology and structure–activity relationships. *European Journal of Medicinal Chemistry*, 54, 303-310.
- [114] Shi, X. L., Xing, X., Lin, H., & Zhang, W.
 (2014). Synthesis of Polyacrylonitrile Fiber-Supported Poly (ammonium methanesulfonate) s as Active and Recyclable Heterogeneous Brønsted Acid Catalysts. Advanced Synthesis & Catalysis, 356, 2349-2354.
- [115] Guo, D., Chen, T., Ye, D., Xu, J., Jiang, H., Chen, K., Wang, H., & Liu, H. (2011). Cell-permeable iminocoumarine-based fluorescent dyes for mitochondria. Organic Letters, 13, 2884-2887.
- [116] Kovalenko, S., Bylov, I., Sytnik, K., Chernykh, V., & Bilokin, Y. (2000). A New Pathway to 3-Hetaryl-2-oxo-2Hchromenes: On the Proposed Mechanisms for the Reaction of 3-Carbamoyl-2iminochromenes with Dinucleophiles. *Molecules*, 5, 1146-1165.
- [117] Jooya, A., Davoodnia, A., Fattahi, M., & Tavakoli-Hoseini, (2018). N. Rapid Synthesis of N-Alkyl-2-imino-2 Hchromene-3-carboxamides Catalyzed by a Keplerate-type Giant Nanoporous Isopolyoxomolybdate. Organic Preparations and Procedures International, 50, 565-574.
- [118] Ashok, D., Lakshmi, B. V., Ganesh, A., Ravi, S., Adam, S., & Murthy, S. (2014). Microwave-assisted synthesis of 8-aryl-10chloro-4-methyl-2-oxo-2, 8-dihydropyrano
 [2, 3-f] chromene-9-carbaldehydes and their antimicrobial activity. *Russian Journal of General Chemistry*, 84, 2234-2239.
- [119] Fouda, A. M. (**2016**). Synthesis of several 4H-chromene derivatives of expected antitumor activity. *Medicinal Chemistry Research*, 25, 1229-1238.
- [120] Kandeel, M. M., Kamal, A. M., Abdelall, E. K., & Elshemy, H. A. (2013). Synthesis of novel chromene derivatives of expected

antitumor activity. European Journal of Medicinal Chemistry, 59, 183-193.

- [121] Magu, T. O., Agobi, A. U., HITLER, L., & Dass, P. M. (2019). A Review on Conducting Polymers-Based Composites for Energy Storage Application. *Journal of Chemical Reviews*, 1, 19-34.
- [122] Karimi, N., Davoodnia, A., & Pordel, M.
 (2017). Another application of a keplerate type giant nanoporous isopolyoxomolybdate as highly efficient reusable catalyst for the one-pot synthesis of polyfunctionalized 4h-chromenes. *Heterocyclic Letters*, 7, 267-273.
- [123] Grivsky, E. M., Lee, S., Sigel, C. W., Duch, D. S., & Nichol, C. A. (1980). Synthesis and antitumor activity of 2, 4-diamino-6-(2, 5-dimethoxybenzyl)-5-methylpyrido [2, 3d] pyrimidine. *Journal of Medicinal Chemistry*, 23, 327-329.
- [124] Valderrama, J. A., Colonelli, P., Vásquez, D., González, M. F., Rodríguez, J. A., & Theoduloz, C. (2008). Studies on quinones. Part 44: Novel angucyclinone Nanalogues endowed heterocyclic with antitumoral activity. *Bioorganic* x Medicinal Chemistry, 16, 10172-10181.
- [125] Asif, M. (**2019**). Calcium Sensitizing and Phosphodiesterase-III Inhibitory Activity of Pyridazine Compounds: A Review. *Journal* of Chemical Reviews, 1, 47-65.
- [126] Asif, M. (2019). A Review on Pyridazinone Ring Containing Various Cardioactive Agents. Journal of Chemical Reviews, 1, 66-77.
- [127] Heber, D., Heers, C., & Ravens, U. (**1993**). Positive inotropic activity of 5-amino-6cyano-1, 3-dimethyl-1, 2, 3, 4tetrahydropyrido [2, 3-d] pyrim idine-2, 4dione in cardiac muscle from guinea-pig and man. Part 6: Compounds with positive inotropic activity. *Die Pharmazie*, 48, 537-541.
- [128] Furuya, S., & Ohtaki, T. (1994). Pyrido [2, 3-d] pyrimidines and their uses as anatagonists. *Eur Pat Appl Ep*, 608565,
- [129] Bagley, M. C., Hughes, D. D., Lubinu, M. C., Merritt, E. A., Taylor, P. H., & Tomkinson, N. C. (2004). Microwaveassisted synthesis of pyrimidine libraries. *QSAR & Combinatorial Science*, 23, 859-867.
- [130] Ahmadi, T., Davoodnia, A., Pordel, M., Fattahi, M., Ebrahimi, M., Tavakoli-Hoseini, N., & Nakhaei, A. (2017). Highly efficient one-pot synthesis of pyrano [2, 3-

d] pyrimidines: Another application of a keplerate type giant nanoporous isopolyoxomolybdate as a reusable catalyst. *Heterocyclic Letters*, 7, 27-34.

- [131] Stein, G. E., & Goldstein, E. J. (2006).Fluoroquinolones and anaerobes. *Clinical Infectious Diseases*, 42, 1598-1607.
- [132] Golet, E. M., Strehler, A., Alder, A. C., & Giger, W. (2002). Determination of fluoroquinolone antibacterial agents in sewage sludge and sludge-treated soil using accelerated solvent extraction followed by solid-phase extraction. *Analytical Chemistry*, 74, 5455-5462.
- [133] Llorente, B., Leclerc, F., & Cedergren, R.
 (1996). Using SAR and QSAR analysis to model the activity and structure of the quinolone—DNA complex. *Bioorganic & Medicinal Chemistry*, 4, 61-71.
- [134] Oh, Y. S., Lee, C. W., Chung, Y. H., Yoon, S. J., & Cho, S. H. (1998). Syntheses of new pyridonecarboxylic acid derivatives containing 3-, 5-or 6-quinolyl substituents at N-1 and their anti-HIV-RT activities. *Journal of Heterocyclic Chemistry*, 35, 541-550.
- [135] Mirzaie, Y., Lari, J., Vahedi, H., Hakimi, M., Nakhaei, A., & Rezaeifard, A. (2017). Fast and Green Method to Synthesis of Quinolone Carboxylic Acid Derivatives Using Giant-Ball Nanoporous Isopolyoxomolybdate as Highly Efficient Recyclable Catalyst in Refluxing Water. Journal of the Mexican Chemical Society, 61, 35-40.
- [136] Sakthivel, K., Notz, W., Bui, T., & Barbas, C. F. (2001). Amino acid catalyzed direct asymmetric aldol reactions: a bioorganic approach to catalytic asymmetric carbon– carbon bond-forming reactions. *Journal of the American Chemical Society*, 123, 5260– 5267.
- [137] Casiraghi, G., Zanardi, F., Appendino, G., & Rassu, G. (2000). The vinylogous aldol reaction: a valuable, yet understated carbon- carbon bond-forming maneuver. *Chemical Reviews*, 100, 1929-1972.
- [138] Serganov, A., Keiper, S., Malinina, L., Tereshko, V., Skripkin, E., Höbartner, C., Polonskaia, A., Phan, A. T., Wombacher, R., & Micura, R. (2005). Structural basis for Diels-Alder ribozyme-catalyzed carboncarbon bond formation. *Nature Structural* & *Molecular Biology*, 12, 218.
- [139] Shinokubo, H., & Oshima, K. (**2004**). Transition Metal-Catalyzed Carbon-

Carbon Bond Formation with Grignard Reagents- Novel Reactions with a Classic Reagent. *European Journal of Organic Chemistry*, 2004, 2081-2091.

- [140] Hirabayashi, K., Nishihara, Y., Mori, A., & Hiyama, T. (1998). A novel C-C bond forming reaction of aryl-and alkenylsilanols. A halogen-free Mizoroki-Heck type reaction. *Tetrahedron Letters*, 39, 7893-7896.
- [141] Curtis, M., & Beak, P. (1999). Asymmetric Carbon-Carbon Bond Formation in Michael Reactions: Conjugate Addition Reactions of Configurationally Stable Benzylic and Allylic Organolithium Species. *The Journal* of Organic Chemistry, 64, 2996-2997.
- [142] Shen, Y. (1998). New Synthetic Methodologies for Carbon-Carbon Double Bond Formation. Accounts of Chemical Research, 31, 584-592.
- [143] Borges, F., Roleira, F., Milhazes, N., Santana, L., & Uriarte, E. (2005). Simple coumarins and analogues in medicinal chemistry: occurrence, synthesis and biological activity. *Current Medicinal Chemistry*, 12, 887-916.
- [144] Sajjadifar, S., Hamidi, H., & Pal, K. (2019). Revisiting of Boron Sulfonic Acid Applications in Organic Synthesis: Mini-Review. Journal of Chemical Reviews, 1, 35-46.
- [145] Hosseinzadeh, Z., Ramazani, A., & Razzaghi-Asl, N. (2019). Plants of the Genus Heracleum as a Source of Coumarin and Furanocoumarin. *Journal of Chemical Reviews*, 1, 78-98.
- [146] Makris, M., & Watson, H. (2001). The management of coumarin-induced overanticoagulation. *British Journal of Haematology*, 114, 271-280.
- [147] Sharma, R., Negi, D. S., Shiu, W. K., & Gibbons, S. (2006). Characterization of an insecticidal coumarin from Boenninghausenia albiflora. Phytotherapy Research: An International Journal Devoted Pharmacological to and *Toxicological* Evaluation of Natural Product Derivatives, 20, 607-609.
- [148] Peng, X.-M., LV Damu, G., & Zhou, H.
 (2013). Current developments of coumarin compounds in medicinal chemistry. *Current Pharmaceutical Design*, 19, 3884-3930.
- [149] Muhammad, N., Saeed, M., Khan, H., Adhikari, A., & Khan, K. M. (2013). Muscle relaxant and sedative-hypnotic activities of extract of Viola betonicifolia in





animal models supported by its isolated compound, 4-hydroxy Coumarin. *Journal of Chemistry*, 2013,

- [150] Curir, P., Galeotti, F., Dolci, M., Barile, E., & Lanzotti, V. (2007). Pavietin, a coumarin from Aesculus pavia with antifungal activity. *Journal of Natural Products*, 70, 1668-1671.
- [151] Olomola, T. O., Klein, R., Mautsa, N., Sayed, Y., & Kaye, P. T. (2013). Synthesis and evaluation of coumarin derivatives as potential dual-action HIV-1 protease and reverse transcriptase inhibitors. *Bioorganic* & *Medicinal Chemistry*, 21, 1964-1971.
- [152] Van Schie, R. M., Wadelius, M., Kamali, F., Daly, A. K., Manolopoulos, V. G., De Boer, A., Barallon, R., Verhoef, T. I., Kirchheiner, J., & Haschke-Becher, E. (2009). Genotype-guided dosing of coumarin derivatives: the European

pharmacogenetics of anticoagulant therapy(EU-PACT)trialdesign.Pharmacogenomics, 10, 1687-1695.

- [153] Hameed, A., Yaqub, M., Hussain, M., Hameed, A., Ashraf, M., Asghar, H., Naseer, M. M., Mahmood, K., Muddassar, M., & Tahir, M. N. (2016). Coumarinbased thiosemicarbazones as potent urease inhibitors: synthesis, solid state selfassembly and molecular docking. RSC Advances, 6, 63886-63894.
- [154] Davodnia, A., Nakhaei, A., & Tavakoli-Hoseini, N. (**2016**). Catalytic performance of a Keplerate-type, giant-ball nanoporous isopolyoxomolybdate as a highly efficient recyclable catalyst for the synthesis of biscoumarins. *Zeitschrift für Naturforschung B*, 71, 219-225.

How to cite this manuscript: Ahmad Nakhaei*, Abolghasem Davoodnia, Hossein Nakhaei (NH₄)₄₂[Mo^{V1}₇₂Mo^V₆₀O₃₇₂(CH₃COO)₃₀(H₂O)₇₂] as a Heterogeneous Reusable Catalyst for Organic Reactions: Mini-Review, Journal of Chemical Reviews (*J. Chem. Rev.*), 2019, 1(2), 139-153.

