Review Article: A Review on Starch and Cellulose-

Manju Manuel ^{1,*}, Anvil Jennifer¹

¹ Research Scholar, Department of Chemistry, Christ University, Bangalore, India



<u>Citation</u>: M. Manuel^{*}, A. Jennifer, A Review on Starch and Cellulose-Enhanced Superabsorbent Hydrogel. *J. Chem. Rev.*, **2023**, *5*(2), 183-203.

doi https://doi.org/10.22034/JCR.2023.382452.1209



Article info: Received: 23 January 2023 Accepted: 17 February 2023 Available Online: 25 February 2023 ID: JCR-2301-1209 Checked for Plagiarism: Yes Language Editor: Dr. Fatimah Ramezani Editor who Approved Publication: Prof. Dr. Ghasem Rezanejade Bardajee

Keywords: Superabsorbent hydrogel, Biodegradable, Starch, Cellulose, Gelation

<u>A B S T R A C T</u>

Superabsorbent hydrogels are hydrophilic polymer units that can absorb water and organic fluids into the three-dimensional network and mimic biological cells when swollen. Hydrogels are categorized as natural, synthetic, and hybrid, depending on their constituent polymer. The novel green synthesis includes the combination of natural polymers with synthetic ones to produce eco-friendly Hydrogels. The networks are established using crosslinkers formed chemically as covalent bonds or ionic bonds and physically if intermolecular forces are involved. Starch and cellulose are naturally occurring biopolymers that make significant applications for hydrogel production. This article reviews hydrogel, its properties, classification, synthesis mechanism, and application in various sectors using starch and cellulose as copolymers. Due to the high range of availability, nontoxic nature, and biodegradability, starch and cellulose-based hydrogels find high regard in the present research era. The biopolymers beneficiation can result in the evolution of economic and sustainable methods for transforming this natural biopolymer into utilitarian organic products.



Manju Manuel: She obtained her Bachelor of Science (2008) in Chemistry, Botany, and Zoology, and Master of Science in Organic Chemistry (2013) from Osmania University, Hyderabad. She holds a degree in Bachelor of Education (2014) and has been an educator since then. She is currently pursuing her Ph.D. at Christ University, Bangalore. Her research interest is anchored on the production of Super Absorbent Hydrogel with the biopolymers incorporation like cellulose and starch which are highly biocompatible, feasible, and biodegradable.



Anvil Jennifer: She received her Bachelor of Science (2013) in Chemistry, Botany, and Zoology, from Christ University, Bangalore. She fulfilled her Master of Science in Organic Chemistry (2015). She has a Bachelor's in Education and has been an educator since then. She is currently pursuing her PG Diploma in Research and is aspiring to do her Ph.D. Her research interests revolve around Food Chemistry and Biochemistry; understanding the chemical properties and synthesis of novel bio-derived compounds as food additives, preservation of food, and their nutritional value minimizing threats caused by food additives to humankind and the environment.

Content

- 1. Introduction
- 2. Classification of Hydrogel
- 3. Swelling Mechanism of Hydrogel
- 4. Synthesis Mechanism of Hydrogel
 - 4.1 Physical crosslinking
 - 4.2 Chemical crosslinking
 - 4.2.1 Free radical polymerization
 - 4.2.2 Photopolymerization
 - 4.2.3 Crosslinking induced by enzymatic reactions
 - 4.2.4 Crosslinking by click chemistry
 - 4.2.5 Grafting
- 5. Significance of Starch and Cellulose Hydrogels
- 6. Structural Properties of Starch and Cellulose Hydrogels
- 7. Applications of Starch and Cellulose Based Hydrogels
 - 7.1 Agricultural applications
 - 7.2 Biomedical applications
 - 7.3 Food Industry
- 8. Conclusion

1. Introduction

ydrogels are 3-D structural materials that can intake large amounts of water including biological fluids and do not dissolve due to their physical or chemical entanglement in the network [1, 2]. The water absorption capacity of hydrogel is due to the presence of its functional groups such as $-NH_2$, $-CONH_2$, -COOH, and so on [3]. The hydrophilic polymer units of the hydrogel can absorb water from an arbitrary weight of 10% to a thousand times its dry weight. If the water is composed of more than 95% of the total weight, the hydrogels are known as superabsorbent [4, 5].

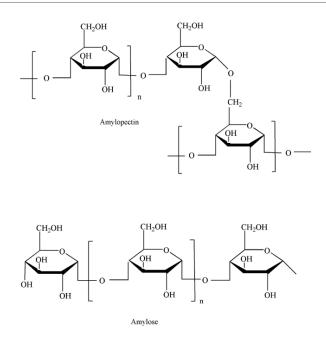


Figure 1. Structure of starch molecule

Many hydrogels are synthesized with the intention of specific applications like transdermal drug delivery, wound dressing, and contact lenses, in the soil for water absorption, and retention, and for the controlled release of fertilizers [2]. The most commonly used synthesis method is lightinduced photopolymerization which requires a photoinitiator which is a light-sensitive molecule that upon irradiation with UV, visible or IR can produce active species. The crosslinker and the functional group binding to the polymer can create temporal and special control over reactions [6].

The chloroplast of a leaf contains starch, which is the most common polysaccharide storage in plants and appears as granules. A typical term for the starch found in seeds, legumes, and tubers is amyloplast. In its unprocessed state, starch is a tasteless, white powder. A high number of glucose units make up the structure of starch, which is joined together by glycoside bonds [7].

As illustrated in the **Figure 1** two key structural elements of starch are amvlose and amylopectin. Amylose is linear or just slightly branched. while amylopectin is heavily branched. 30% of the mass of starch granules is thought to be crystalline, and 70% is thought to be amorphous. The majority of amylose and a sizeable portion of amylopectin are found in the amorphous regions. The crystalline area predominantly comprises amylopectin. The amount of amylase present and gelatinization temperature are the two key process variables influencing gel formation [8]. The advantages of using starch are its availability, low cost, renewable, biocompatibility biodegradability, and nontoxicity [9]. Starch's intermolecular bonds are broken during the gelation process when water and heat are present. A more rigid be created by structure can alkaline gelatinization than bv heating-induced gelatinization in the hydrogel. By boosting the starch's attraction for water, the hydroxyl groups of the glucose units in the starch structure get ionized at high pH [10].

As the primary component of plants and natural fibers like cotton and linen, cellulose is a naturally occurring glucose polymer. Some bacteria, like Acetobacter xylinum, can also produce cellulose [11]. Cellulose is composed of a d-glucose unit and a C4-OH group at one end, which is the non-reducing end. The terminating group is a C₁-OH group, which is the reducing end with an aldehyde structure (**Figure 2**) [12].

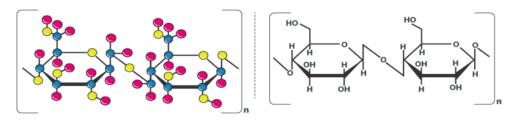


Figure 2. Structure of cellulose

Even in extreme thermal settings, cellulose has strong resistance to the UV radiation. In particular, cellulose and its derivatives are widely sought after for the food industry, medicine, agriculture, green energy production, and textile uses due to their mechanical strength, biocompatibility, and environmental sustainability [13].

The incorporation of biopolymers like starch and cellulose improves the biodegradable performance of the hydrogel. In natural conditions, most biopolymer hydrogels are converted into CO₂, H₂O, and biomass under the enzymatic action of the microbes [14]. Water treatment methods that are both affordable and environmentally friendly use starch derivative adsorbents (SDAs) to remove or adsorb aqueous heavy metal ions (AHMIs) from water [15]. The biocatalyst amylase enzyme is utilized to break down the starch amylopectin. Kirchoff investigated the amylolytic action of starchdegrading enzyme in 1811, and amylose was shown to be a particular enzyme for this activity [16]. The Ag NPs loading in hydrogel networks increases the anti-bacterial activity [17].

This report reviews the benefits of using starch and cellulose-based hydrogel in various

applications. Since these biopolymers are large sources of polysaccharides, their sustainable conversion can cause the production of highvalue materials and the development of costeffective technologies for converting waste into the useful products. The classification, swelling mechanisms, and synthesis techniques of hydrogels are further reviewed.

2. Classification of Hydrogel

Based on the source, hydrogels are categorized as natural and synthetic hydrogels [1]. Hydrogels are grouped into homopolymerpolymer, multipolymer, or interpenetrating polymers depending on their polymer constituents. Homopolymers are derived from the same type of monomers, and co-polymers constitute two or more types of monomers with one hydrophilic moiety. Interpenetrating polymers are a salient class of hydrogels that are made of two self-reliable crosslinked synthetic or natural polymer units [18].

Another method to classify hydrogels is depending upon the cross-linkage established either by physical or chemical hydrogels. Chemical hydrogels are again grouped on the basis of covalent bonds within the matrix [19]. A covalent bond determines the degree of water absorption capacity of hydrogel which in turn



Figure 3. Classification of hydrogel

depends on the hydrophilic nature of polymer and the range of reticulation taking place in the matrix. Physical hydrogels are formed from molecular entanglements, physical interaction, ionic bonding, or hydrogen bonding, and these hydrogels are also known as temporal hydrogels due to their reversible nature. Hydrogels are categorized based on the charge as cationic, anionic, and neutral [20]. The reversibility can occur due to the application of some forces or environmental changes such as pH, temperature, pressure, and electric and magnetic fields [2]. Depending on the configuration and physical appearance classified hydrogels are as crystalline, semicrystalline, and amorphous structures [21]. Hydrogels are further classified based on their intelligence to respond to environmental stimuli such as pH, light, temperature, electric fields, pressure, magnetic field, solvent composition, and sound (Figure 3) [18].

3. Swelling Mechanism of Hydrogel

Swelling is the most important feature of hydrogel technology. The hydrogel effect on various applications is studied through swelling and deswelling test [22]. When a hydrogel is placed in the water, the water molecules which enter initially hydrate the most hydrophilic groups, resulting in "primary bound water." As the hydrophilic groups are hydrated, the polymer enlarges by swelling and exhibits out the hydrophobic groups with water molecules, forming hydrophobically bound water." Primary and secondary bound water are combined and

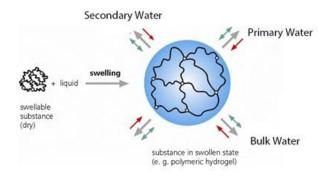


Figure 4. Swelling mechanism of hydrogel

called "total bound water." Once the hydrophobic and hydrophilic ends are entangled with water, the network imbibes additional water due to the osmotic forces. The additional swelling water after the polar, hydrophobic, and ionic groups are saturated with bound water is called "bulk water" or "free water" that can fill the space between the polymeric network chains and the center of large pores and voids (Figure 4) [23, 24].

4. Synthesis Mechanism of Hydrogel

The mechanism used to carry out crosslinking and polymerization determines the hydrogel synthesis process [25]. The network inside the matrix and the presence of bonding within the polymer chains cause cross-linking, which inhibits the dissolution of polymer units prior to practical use [26]. As a result, changes in the physiochemical characteristics of the hydrogels are centered on how crosslinked and crystalline they are. The flow and deformation of the polymer, the glass transition temperature, and the increase in crosslinked points are some of the alterations [27]. Other changes include a decrease in elasticity, viscosity, and solubility. The covalent or secondary connecting points of many chains are referred to as crosslinks [28]. It can be a junction formed by crystallites or subsequent interactions, or it might be a covalent link-a tiny chemical connection between carbon atoms. The presence of crosslinks in a hydrogel's structure is strongly correlated with its integrity [29]. Thus, the crosslinking network of different hydrogels is used to distinguish them. Crosslinking can be done physically or chemically to create hydrogels.

4.1 Physical crosslinking

The polymers containing polar functional groups like hydroxyl, acylamino, and carboxyl groups, crosslinking via hydrogen bonding is conceivable [30]. Hydrogen bonding can happen with other polymers containing electron-deficient hydrogen atoms when carboxyl groups protonate [31]. Physical linking takes place through the coacervation process which contains a coacervation phase equilibrium phase [32]. The and an

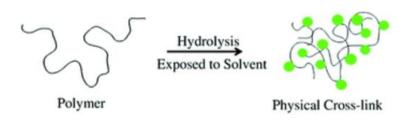


Figure 5. Physical crosslinking

Coacervation phase contains a high amount of collides, whereas the equilibrium phase contains very little amount of collides [33]. A simple coacervation involves a single polymer, but there should be at least two oppositely charged polyelectrolytes for complex coacervation [34]. Hydrogels can be further formed through heating or cooling. This is possible, especially with polymers that have helices, helix-like formations, and junction zones present in their structure [35, 36]. Carrageenan-gelatin hydrogels are prepared by mixing hot stock solutions of each precursor at 40 °C in different weight ratios [37]. The crystallites in a polymer chain can act as physical crosslink sites in the network, leading to the formation of a hydrogel [29]. Generally, Physical cross-linking is the process by which weak physical interactions create a binding between polymer chains in the solvent condition (Figure 5). Coordination bonds, hydrogen bonds, ionic contacts, and Van der Waals interactions are some of these interactions.

4.2.1 Free radical polymerization

A chain-growth polymerization process called polymerization free radical (FRP) uses initiators to produce free radicals by either homolytic dissociation or redox reaction (Figure 6) [38]. In free-radical polymerizations, the active site at the chain end is renewed when a monomer molecule is added to an active chain end. Monomers' carbon-carbon double bonds are typically where free radicals can initiate chain propagation. The chain then breaks when the radicals that are propagating react by combining, distorting, and transferring. With this, the FRP method is the most popular chemical crosslinking method for making hydrogels.

4.2.2. Photopolymerization

The *in situ* creation of crosslinked networks is made possible by photopolymerization [39]. It offers a special method for quickly and precisely manufacturing gels [40]. This method

4.2 Chemical crosslinking

2023, Volume 5, Issue 2

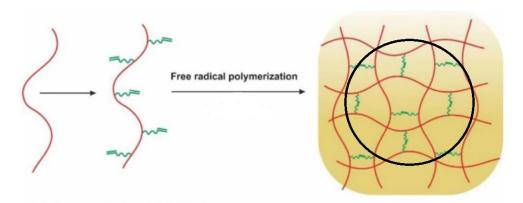


Figure 6. Free radical polymerization



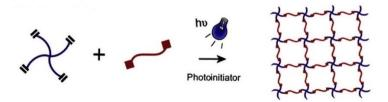


Figure 7. Photopolymerization

involves the use of UV-Visible light to interact with light-sensitive substances, known as photoinitiators, and FRP to transform a liquid monomer or macromer into a hydrogel (**Figure 7**). The mechanism for photoinitiation depends on the photolysis processes: photo-cleavage, hydrogen abstraction, and cationic photopolymerization.

4.2.3 Crosslinking induced by enzymatic reactions

Enzymatic reactions allow the formation of strong covalent bond and rapid gelation in less time under physiological conditions (**Figure 8**) [29]. This reaction takes place under normal temperatures. Apart from fast gelation, enzymatic crosslinking gives adjustable mechanical properties and controllable degradation copolymerization [39].

4.2.4 Crosslinking by click chemistry

Barry Sharpless came up with the term "click chemistry," which refers to a class of reactions

that are quick, adaptable, purifiable, and have high product yields [41]. The procedure was developed to resemble the spontaneous aldol condensation of raw materials. The C-C bonds in the backbones of natural goods often serve as a link [42]. For its synthetic reproduction, a strong thermodynamic driving force is needed. This issue is addressed by click reactions, which pair a C atom with plentiful heteroatom X found in polysaccharides. As a result, to link proteins, nucleic acids, and/or polysaccharides, a C-X-C bridge is created as opposed to a C-C bond. The hydrogel crosslinking based on click chemistry includes the following: Diels-Alder, Schiff base, oxime, Michael-type addition, and boronate ester [43].

Starch and imide can react using click chemistry, which is a class of reactions that are highly efficient, selective, and often occur under mild conditions (**Figure 9**). One example of a click reaction that can be used to modify starch with imide is the copper-catalyzed azide-alkyne cycloaddition (CuAAC) reaction [44].

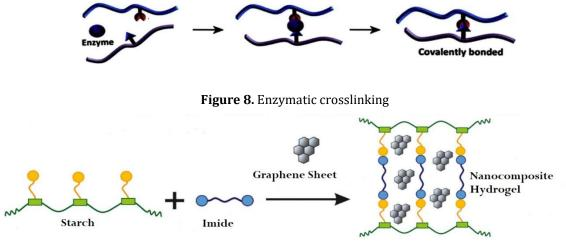


Figure 9. Click reaction

4.2.5. Grafting

Graft polymerization is an adaptable method for incorporating desired functional groups into the polymer backbone, creating a new hydrogel with specific properties (Figure 10) [45]. Grafting is the process of creating active sites by removing hydrogen atoms from the polymer backbone. To create a graft copolymer, this creates macroradicals to which desirable monomers can attach [46, 47]. The molecular makeup, length, and quantity of the side chains determine the characteristics of the graft copolymers that form [48]. Grafting can be accomplished bv enzvmatic. chemical. radiation, photochemical, and chemical techniques.

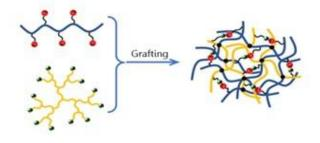


Figure 10. Graft polymerization

5. Significance of Starch and Cellulose Hydrogels

Synthetic polymers exhibit certain exceptional mechanical, physical, and chemical properties, due to which they are frequently employed to create the hydrogels that are currently sold on the market [49]. In spite of their wide application, they are difficult to biodegrade, non-renewable, and unsustainable in terms of production. For these reasons, scientists are paying increased attention to hydrogels made from naturally occurring polysaccharides like starch and cellulose [50, 51].

Plants are a rich source of starch polysaccharides, and the chloroplast in green leaves and the amyloplast in the tubers and seeds are particularly rich in granular starch. The main production source of commercial starch are potatoes, wheat, corn, and rice [52, 53]. Starch is converted into gelatin primarily through three stages of hydration and

Journal of Chemical Reviews

plasticization. Granules of hydrophilic starch absorb water and expand in the initial stage. When the starch is dissolved in water and turns into gelatin in the next step, the granule structure is destroyed. The development of the starch hydrogel network by chilling and aging and the reorganization of polysaccharide structure make up the last phase. This phase is also known as the retrogradation phase [54, 55]. There are many chemical techniques that can be used to create starch-based hydrogels, including starch grafting and etherification. The -OH groups from the starch molecule are replaced in etherified starches with various ether groups, such as carboxymethyl starch. In contrast, the grafted starch approach creates hydrogels by attaching various vinyl monomers to starch [56, 57].

Though it is highly eco-friendly to use starch, the low surface area, the requirement for chemical derivatization to increase the sorption capacity, and the necessity for low durability, other shortcomings, among are some downsides of starch-based hydrogels. The carbon-carbon backbone of starch was used to give vinyl polymers a biodegradable structure. The usage of starch results in an increase in overall surface area, which makes microorganisms more likely to attack [58]. The biodegradability increased significantly by this method, although it was not entirely environmentally benign. To mix with starch, aliphatic polyesters, polyvinyl alcohol (PVA), and biopolymers are frequently used. The primary goal of this blending is to increase biodegradability, while retaining costeffectiveness and other qualities. Polylactic acid, or PLA, is a good polymer in terms of biodegradability and is extensively used in the biomedical industry. High strength, modulus, and biocompatibility are some of PLA's best qualities [59].

Amylase is an enzyme that catalyzes the breakdown of starch into smaller molecules such as maltose and glucose. When amylase is added to a starch hydrogel, it will initiate the process of starch digestion (**Figure 11**). When hydrogen peroxide is applied to the surface of a starch hydrogel, the reaction may primarily

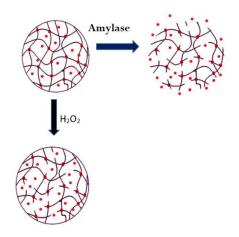


Figure 11. Enzyme catalyzed reactions in starch hydrogel

occur at the interface between two substances. This may result in the formation of bubbles of carbon dioxide gas on the hydrogel surface, which can cause it to expand and become more porous.

The extensive availability of cellulose (as a natural biomaterial) in the form of live terrestrial biomass suited for various industrial uses is one of the numerous practical benefits of using it in hydrogel compositions [60]. Each hydro-glucopyranose unit in cellulose molecules contains three alcoholic hydroxyl groups, allowing for feasible chemical changes to be made to these hydroxyl groups. There are 30-36 cellulose chains linked laterally through hydrogen bonding in crystalline regions, where a single cellulose chain often traverses across both crystalline and amorphous regions. Methylcellulose (MC) [61], hydroxyethyl cellulose (HEC) [62], hydroxypropyl cellulose (HPC) [63], hydroxypropyl methylcellulose (HPMC) [64], and carboxymethyl cellulose sodium (CMC Na) [65] are a few cellulose derivatives that have been produced to create hydrogels. These derivatives are understood to be cellulose derivatives that are water-soluble.

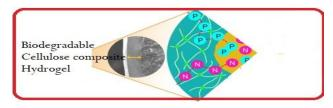


Figure 12. Cellulose composite

An efficient and environmentally beneficial coating material for slow-release mono ammonium phosphate fertilizer (MAP) is a biodegradable all-cellulose composite hydrogel. The sodium carboxymethyl cellulose/hydroxyethyl cellulose mixture used to create the biodegradable formulation was filled with 5% of spherical regenerated cellulose particles (**Figure 12**) [66].

Methylcellulose has a special property of forming a thermal reversible upon heating and considers a polymer with a lower critical solution temperature [67]. Citric acid is a natural crosslinker. An increase in the crosslinking degree may cause an increase of crosslinking points which prevents the expansion in aquatic environment. The less use of citric acid (5%) would reduce the affinity of coating of water and oxygen used for food preservation and to preserve nutrients susceptible to oxidation [68]. When the HEC degree increases, the solubility level in water will increase. HPMC is a water-soluble polymer that is available in several grades with different substitution viscosities and rates. The microporous and chemical structure of crosslinked HPC resin produces hydrogels with high adsorption capacity of anions. Among the five cellular derivatives, CMC Na remains the favorite raw material for producing hydrogel.

6. Structural Properties of Starch and Cellulose Hydrogels

As illustrated in **Table 1** starch and cellulose hydrogels are both widely used in various

applications due to their unique functional properties. Starch hydrogels have excellent water absorption capacity due to their high hydrophilicity. This property makes them suitable for use as absorbent materials in hygiene products and wound dressings. Starch hydrogels can form a gel when exposed to heat, acid, or enzymatic action. This characteristic makes them useful in food processing and as drug delivery systems. Starch hydrogels can adhere to various surfaces due to their sticky nature. Cellulose hydrogels have excellent mechanical strength and are highly biocompatible causing zero toxic effects. Cellulose hydrogels are transparent, which makes them suitable for use in contact lenses and optical devices. Both cellulose and starch are naturally abundant biopolymers that are feasible for various applications due to their eco-friendly properties. These properties vary due to their structural makeup and natural inbuilt system.

Starch-based and cellulose-based hydrogels have their own limitations, and the best choice will depend on the specific requirements of application. It is important to consider their advantages, disadvantages, and their potential impact on the hydrogel performance before choosing the most appropriate type of hydrogel for a given application.

7. Applications of Starch and Cellulose Based Hydrogels

7.1. Agricultural applications

Agriculture is the most important industry which adequately relays on the quantity of water and nutrients. Hydrogels are used in agriculture due to their significant advantage such as: (I) the usage of less amount water for irrigation, (II) the controlled release of fertilizers, and (III) enhancing plant growth and reducing environmental pollution [77]. They can be used for water storage and fertilizer retention and prevents the fertilizer from early leaching and surface runoff. Starch-based hydrogels can enhance bacterial growth and control weeds and harmful microorganisms [78]. Ultimately controlled fertilizer usage is a great use of hydrogel in the farmlands. The SH prepared from starch and poly (methacrylic acid), adding initiator (ammonium persulphate) crosslinker N-methylene-bisand (*N*, acrylamide) was used for the slow release of thiram fungicide [79]. SH co-polymers of acrylic acid and acrylamide were used as the membrane of urea for controlled release [80]. Abd El-Mohdy et al. prepared starch hydrogel for the slow release of thiophanate methyl, fluometuron, and trifluralin. The main global issues we face today are water scarcity and

S. No.	Type of Hydrogel	Hydrophilicity	Biodegradation	Mechanical Strength	References
1	Starch based - Hydrogel	Starch hydrogels have a good water- absorbing capacity and are suitable for wound healing.	Starch-based hydrogels are biodegradable and non-toxic making them environmentally friendly.	Starch hydrogels have low mechanical strength and are easily ruptured.	[69],[70], [71],[72]
2	Cellulose based- hydrogel	Cellulose hydrogels are mostly hydrophobic.	Cellulose hydrogels are biodegradable, but the rate of degradation is slow.	Cellulose hydrogels have excellent mechanical strength and stability, making them suitable to use as scaffolds in tissue engineering.	[73],[74], [75], [76]

Table 1. Comparative study between starch and cellulose hydrogel

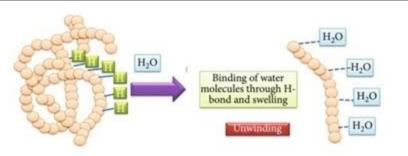


Figure 13. Swelling mechanism of hydrogel in the soil

environmental pollution which can be solved to a certain extent using hydrogel [81]. The hydrogel system is penetrated by osmosis when the polymers come into contact with water, and as a result, hydrogen atoms react and emerge as positive ions. Along the polymer chain's entire length, this reaction leaves behind a number of negative ions. These repelling negative charges cause the polymer chain to unwind and open up. They also attract water molecules and use hydrogen bonds to bind them (**Figure 13**) [82].

The creation of environmentally safe and sustainable slow-release fertilizers is a desirable use for cellulose-based products. The cellulose structure's adaptability and functionalization make it a suitable scaffold for the creation of high-tech agricultural goods [83]. The ability to encapsulate herbicides into the structure of cellulose-based superabsorbent hydrogels allows for effective control over the herbicides release, which has significant economic and sustainability consequences for the agriculture industry. It is one of the most effective methods of weed and insect control in agriculture to prevent negative anv environmental effects [84].

7.2. Biomedical applications

The use of hydrogel in drug delivery devices is the most important application and they are already in the use. The primary goal of developing a drug carrier system is to deliver the site-specific medication to the body as effectively and with as few side effects as possible [85]. Due to the fact the drug molecules in these sorts of site-specific medications do not come, in contact with other body tissues and organs, they exhibit increased efficacy and have several distinct and adaptable physical properties that make it particularly helpful to use them in a medication delivery system [86]. Because SHs have a porous surface, they have a strong attraction to liquid environments and are swelled. The crosslinking density can be changed to vary the porosity of Hydrogel. Porosity is a crucial characteristic since it enables drug molecules lost into hydrogels quickly and easily and aids in the drug's release in the particular system [87]. Reis et al. explored starch-based hydrogels (starch-M hydrogels) with glvcidvl methacrylate for the treatment of colon disorders including Crohn's disease. The acid-

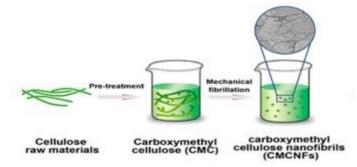


Figure 14. Cellulose nanofibrils

Journal of Chemical Reviews

2023, Volume 5, Issue 2

responsive medication corticoids were preserved and transported with outstanding behavior by this hydrogel. The studies suggest that hydrogels can be used in drug delivery due to their selective permeability [88]. The nanocellulose carboxymethylation involves the introduction of carboxymethyl groups onto the surface of nano-cellulose fibres (**Figure 14**).

This modification alters the chemical and physical properties of nanocellulose, making it more soluble in water and giving it an improved surface charge. CMNC has a number of potential applications, including in the development of new materials, such as biodegradable films, coatings, and composites. It can be further used as a rheology modifier, thickener, or stabilizer in various industries, including food, cosmetics, and pharmaceuticals.

exceptional Due to their qualities and ecologically friendly characteristics, nitrocellulose-based hydrogels, such as those made of cellulose nanocrystals (CNC), cellulose nanofibrils (CNF), and bacterial cellulose (BC), have a number of advantages as drug carriers. Nanocellulose greatly enhances the hydrogel characteristics and adjusts drug-releasing profile in nanocellulose hydrogels, which have been shown to sustainably deliver diverse types of pharmaceuticals via multiple routes of administration [89]. With the use of ultrasound in biomedicine, sonochemistry provides a quick and environmentally friendly method of material synthesis. The small acoustic bubbles that the sound wave creates as it travels around the room include an amazing facility where matter interacts with other matter at energies as high as 13 eV to cause spectacular chemical reactions. In addition to increase the effectiveness of cellulose extraction from raw materials, ultrasonication has an impact on the hydrogels creation [90].

7.3. Food industry

The fruits and vegetables are getting rotted due to the evaporation of water and the decomposition of components, also due to the breathing of fruits and vegetables even after harvesting. Alternative methods of preserving the fruits for a long time include freezing, lowtemperature storage, and CA storage (low oxygen and high carbon dioxide) which stops breathing and prevents evaporation of water and degradation [91]. The packing practice at a low specific low temperature reduces the preservation cost. Water evaporation is prevented and the CA effect is obtained by its preservation in a sealed condition. To manage the CO_2 and O2 content, and the humidity for preserving fruits and vegetables like carrots and spinach, T suji et al. coated a low-density polyethylene film with a starch-graft-acrylic acid as a water-absorbing layer and used urethane as a binder [92].

The starch antibacterial film is a type of edible film that can be applied to the surface of fruits to protect them from contamination by bacteria and other microorganisms (**Figure 15**). The film is typically made from a mixture of starch and other ingredients, such as plasticizers, antimicrobial agents, and other additives. Antibacterial films are biodegradable and can be consumed along with the fruit, reducing waste and environmental impact. Likewise, they can help to maintain the natural appearance and texture of the fruit, which can be important for marketing and consumer acceptance.

Cellulose-based hydrogels can be utilized in packaged goods including meats, fresh fruits, vegetables, and other high-water-content foods as an active packaging material and as humidity controllers [93]. According to a different study, lactic and acetic acids are safe cleaning chemicals used in the meat business. However, due to their low cost and simple management, solid antimicrobial agents are constantly in demand, particularly in the food business.

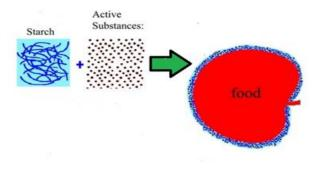


Figure 15. Starch antibacterial film

Porous antimicrobial hydrogels are created when cellulose and its derivatives are crosslinked enzymatically with organic acids (lactic and acetic acids). AgNPs, ZnO, and CuO nanoparticle-containing CBH films showed more antibacterial efficacy against *E. coli* than *L. monocytogenes*. Fresh potatoes can have their shelf life extended using the CBH film [94].

In the food processing sector, nutritional quality and food protection are of the utmost importance. Food quality monitoring can be done quickly, affordably, and non-destructively using hydrogel-based biosensor. A functional hydrogel consisting of *D*-glucose pentaacetate, silver ions, and agarose is used to assess the formation of biogenic amines (BAs), which signal the freshness of fish. When compared to the other previously described BAs sensors, this hydrogel-based biosensor avoids the presynthesis of fluorescence probe, making it more practical and affordable for evaluating the freshness of fish [95]. The hydrogel is also employed to evaluate the toxicity and bacterial toxicity [96]. The accessible hydroxyl groups on the CNC surface, which allow for a high degree of surface-bound fluorophores, may be used by CNC-based hydrogels for the detection of pH changes in meals [97]. In addition, the cholesterol oxidase/CA/carbon nanotubes/biosensor designed for cholesterol detection demonstrated improved performance and excellent sensitivity with a detection limit of 108 M [98]. Promising hydrogel solutions in the food packaging sector include enhanced barrier qualities (gas and moisture). antimicrobial packaging, active and intelligent packaging, nanoparticle additions, shelf-life augmentation, oxidation prevention, and flavor masking [99]. Due to a higher rate of respiration during storage, fresh potatoes are wrapped in plastic containers to prevent fogging, which is the buildup of water on the containers' surfaces. Both of these effects-the potato becoming green and the effect-is avoided the integrated hvdrogel packaging by technique. Furthermore, the ferulic acidincorporated antioxidant components in CBH films stopped the oxidation of lipids in butter [100].

The primary obstacle of starch hydrogel is retrogradation in the presence of water. This problem can be solved by preparing thermoplastic starch with various plasticizers [101]. Starch films can be created using various procedures, such as term processing or casting techniques [102]. Starch/clay nanocompositebased biodegradable food packaging materials were created by Avella et al. [103]. The packing displayed good mechanical qualities (modulus and tensile strength). Starch films are made using a variety of starches, including modified, soluble, and pre-gelatinized starches. Starch films have a number of benefits, including being transparent, odorless, biodegradable, non-toxic, and having low oxygen permeability at low humidity [104]. Omega fatty acid-rich oils, such as those found in plants and fish, are known to be chemically unstable and prone to oxidation and deterioration. Encapsulation with starch or starch composite is a widely used technique to minimize fatty acid oxidation and the disagreeable flavour of oxidation products [105]. Systems based on starch can be further used to extend the shelf life of food goods. For instance, lyophilized microspheres with an average particle size of 1.01 m were created utilizing fresh tiger nut milk as the core material and a combination of inulin and tiger nut starch that has undergone OSA modification [106]. Lei et al. [107] successfully generated olive oil-loaded porous particles by plating and compared the oxidation stabilities of free and encapsulated olive oils using porous purple sweet potato starch created through enzymatic modification. Due to their effective film-forming abilities. acetylated maize starch and maltodextrin could enclose heat-sensitive anthocyanins during a spray-drying procedure.

8. Conclusion

The greatest reserves, most extensively dispersed, and most readily degradable substances in nature are cellulose and starch. Therefore, the advancement of green chemistry is significantly impacted by the creation of functional cellulose and starch materials. Hydrophilicity and high biocompatibility are two functional traits of cellulose and starch that make them suitable carriers for various

industries. The features. preparation techniques, classification, properties, and uses of hydrogel in many domains are covered in detail along with a summary of the research so far on cellulose and starch-based hydrogel materials. In light of the aforementioned research, it is determined that cellulose and starch hydrogels exhibit the following key benefits when used as carriers. First, the cellulose hydrogels' three-dimensional network raises the specific surface area. which enhances significantly the adsorption performance. Second, cellulose's negative ions and a sizable amount of hydroxyl groups can boost the material's capability for adhesion as well as its stability and swelling.

Even though the study of hydrogels made of cellulose and starch is currently ongoing, significant problems remain (1). Radiation pretreatment offers the advantages of being environmentally friendly and highly effective, but comparatively, little research has been done on this technique (2). Whether or not the bioapplication will have an impact on a hydrogel carrier's mechanical strength, more study is required (3). The majority of hydrogel applications are concentrated in the environmental sector, with very few established in the energy sector. There has not been any investigation of medical practices like photodynamic therapy. Future studies can thus concentrate on this issue and perfectly enhance its biocompatibility to permit its use in the medical industry.

Acknowledgment

We are grateful to Christ University, Bangalore for the timely help and encouragement to publish this review paper.

Orcid:

Manju Manuel: https://orcid.org/0000-0003-3738-440X Anvil Jennifer: https://orcid.org/0000-0002-6807-5397

References

[1] Y. Liu, J. Wang, H. Chen, D. Cheng, Environmentally friendly hydrogel: A review of classification, preparation, and application in agriculture, *Science of The Total Environment*, **2022**, *846*, 157303. [Crossref], [Google Scholar], [Publisher]

[2] P. Patel, P. Thareja, Hydrogels differentiated by length scales: A review of biopolymer-based hydrogel preparation methods, characterization techniques, and targeted applications, *European Polymer Journal*, **2022**, *163*, 110935. [Crossref], [Google Scholar], [Publisher]

[3] F. Khan *et al.*, Synthesis, classification and properties of hydrogels: their applications in drug delivery and agriculture, *Journal of Materials Chemistry B*, **2022**, *10*, 170-203. [Crossref], [Google Scholar], [Publisher]

[4] L. Zhang, S. Ye, F. Chen, Q. Xiao, H. Weng, A. Xiao, Super absorbent glutaric anhydridemodified agar: Structure, properties, and application in biomaterial delivery, *International Journal of Biological Macromolecules*, **2023**, *231*, 123524. [Crossref], [Google Scholar], [Publisher]

[5] a) X. Liu, S. Luan, W. Li, Utilization of waste hemicelluloses lye for superabsorbent hydrogel synthesis, *International Journal of Biological Macromolecules*, **2019**, *132*, 954962. [Crossref], [Google Scholar], [Publisher] b) H.K. Albdairi, A.M. Aljeboree, Crystal violet dye removal by low-cost nano-superabsorbent hydrogel: Thermodynamic and isotherm model, *Journal of Medicinal and Chemical Sciences*, **2023**, *6*, 186-194. [Crossref], [Publisher]

[6] A. Sawut, R. Simayi, X. Zhang, M. Jiang, Z. Zhu, T. Wu, Preparation, properties, self crosslinking mechanism, and characterization of UV initiated polyacrylic acid superabsorbent resins, *Polymers for Advanced Technologies*, **2022**, *33*, 3666–3680. [Crossref], [Google Scholar], [Publisher]

[7] a) C. Pagano *et al.*, Starch-based sustainable hydrogel loaded with Crocus sativus petals extract: A new product for wound care, *International Journal of Pharmaceutics*, **2022**, *625*, 122067. [Crossref], [Google Scholar], [Publisher] b) I.A. Veesar, S. Memon, R. Junejo, I.B. Solangi, Application of immobilized α amylase onto functionalized calix [4] arene for the degradation of starch, *Advanced Journal of* *Chemistry, Section A*, **2021**, *4*, 1-9. [Crossref], [Google Scholar], [Publisher] c) A. Akinterinwa, E. Oladele, A. Adebayo, O. Ajayi, Synthesis of Cross-Linked Carboxymethyl Legume Starch for Adsorption of Selected Heavy Metals from Aqueous Solutions, *Advanced Journal of Chemistry, Section A*, **2020**, *3*, 594-611. [Crossref], [Google Scholar], [Publisher]

[8] M. Qamruzzaman, F. Ahmed, M.I.H. Mondal, An overview on starch-based sustainable hydrogels: Potential applications and aspects, *Journal of Polymers and the Environment*, **2022**, *30*, 19-50. [Crossref], [Google Scholar], [Publisher]

[9] R. Meng, Z. Wu, H.-Q. Xie, G.-C. Xu, J.-S. Cheng, B. Zhang, Preparation, characterization, and encapsulation capability of the hydrogel cross-linked by esterified tapioca starch, *International Journal of Biological Macromolecules*, **2020**, 155, 1-5. [Crossref], [Google Scholar], [Publisher]

[10] L. Bonetti *et al.*, Smart methylcellulose hydrogels for pH-triggered delivery of silver nanoparticles, *Gels*, **2022**, 8, 298. [Crossref], [Google Scholar], [Publisher]

[11] E. Guamba *et al.*, Cellulose-based hydrogels towards an antibacterial wound dressing, *Biomaterials Science*, **2023**. [Crossref], [Google Scholar], [Publisher]

[12] J. Yang, D. Liu, X. Song, Y. Zhao, Y. Wang, L. Rao, L. Fu, Z. Wang, X. Yang, Y. Li, Y. Liu, Recent progress of cellulose-based hydrogel photocatalysts and their applications, *Gels* **2022**, *8*, 270. [Crossref], [Google Scholar], [Publisher]

[13] H. Dai *et al.*, Green pH/magnetic sensitive hydrogels based on pineapple peel cellulose and polyvinyl alcohol: synthesis, characterization and naringin prolonged release, *Carbohydrate Polymers*, **2019**, *209*, 51– 61. [Crossref], [Google Scholar], [Publisher]

[14] Y. Liu, Y. Zhu, Y. Wang, X. Wang, L. Zong, A. Wang, Semi-coke-enhanced eco-friendly superabsorbent composites for agricultural application, *Polymer Bulletin*, **2023**, *80*, 569-588. [Crossref], [Google Scholar], [Publisher]

[15] A. Akinterinwa, E. Oladele, A. Adebayo, O. Ajayi, Synthesis of cross-linked carboxymethyl legume starch for adsorption of selected heavy metals from aqueous solutions, *Advanced Journal of Chemistry, Section A*, **2020**, *3*, 594-611. [Crossref], [Google Scholar], [Publisher]

[16] I. A. Veesar, S. Memon, R. Junejo, I.B. Solangi, Application of immobilized α -amylase onto functionalized calix[4]arene for the degradation of starch, *Advanced Journal of Chemistry-Section A*, **2021**, *4*, 1-9. [Crossref], [Google Scholar], [Publisher]

[17] S. Fathalipour, M. Ghanbarizadeh, Embedded Ag NPs in cysteine-poly (acrylic acid) hydrogel with antibacterial activity, *Asian Journal of Nanosciences and Materials*, **2019**, *2*, 37-48. [Crossref], [Google Scholar], [Publisher]

[18] T. Zhu *et al.*, Recent advances in conductive hydrogels: classifications, properties, and applications, *Chemical Society Reviews*, **2023**, *52*, 473-509. [Crossref], [Google Scholar], [Publisher]

[19] Kaith, B.S., Singh, A., Sharma, A.K. *et al.* Hydrogels: Synthesis, classification, properties and potential applications-A brief review. *Journal of Polymers and the Environment*, **2021**, *29*, 3827–3841. [Crossref], [Google Scholar], [Publisher]

[20] M. Dattilo, F. Patitucci, S. Prete, O.I. Parisi, F. Puoci, Polysaccharide-based hydrogels and their application as drug delivery systems in cancer treatment: A review, *Journal of Functional Biomaterials*, **2023**, *14*, 55. [Crossref], [Google Scholar], [Publisher]

[21] S. Behera, P.A. Mahanwar, Superabsorbent polymers in agriculture and other applications: a review, *Polymer-Plastics Technology and Materials*, **2020**, *59*, 341-356. [Crossref], [Google Scholar], [Publisher]

[22] S. Hocine, D. Ghemati, D. Aliouche, Synthesis, characterization and swelling behavior of pH-sensitive polyvinylalcohol grafted poly(acrylic acid-co-2-acrylamido-2methylpropane sulfonic acid) hydrogels for protein delivery, *Polymer Bulletin*, **2023**. [Crossref], [Google Scholar], [Publisher] [23] A. Saved, M. M. Mohamed, M. E.-S. Abdelraouf, G. A. Mahmoud, Radiation synthesis of green nanoarchitectonics of guar gumpectin/polyacrylamide/zinc oxide superabsorbent hydrogel for sustainable agriculture, Journal Inorganic of and Organometallic Polymers and Materials, 2022, 4589-4600. [Crossref]. Google Scholar]. [Publisher]

[24] M. M. Ghobashy *et al.*, Improving Impact of Poly(Starch/Acrylic Acid) Superabsorbent Hydrogel on Growth and Biochemical Traits of Sunflower Under Drought Stress, *Journal of Polymers and the Environment*, **2022**, *30*, 1973-1983. [Crossref], [Google Scholar], [Publisher]

[25] H. Nasution, H. Harahap, N. F. Dalimunthe, M.H.S. Ginting, M. Jaafar, O.O.H. Tan, H.K. Aruan, A.L. Herfananda, Hydrogel and effects of crosslinking agent on cellulose-based hydrogels: A review, *Gels*, **2022**, *8*, 568. [Crossref], [Google Scholar], [Publisher]

[26] N. Zhao and W. Yuan, Highly adhesive and dual-crosslinking hydrogel via one-pot selfinitiated polymerization for efficient antibacterial, antifouling and full-thickness wound healing, *Composites Part B: Engineering*, **2022**, *230*, 109525. [Crossref], [Google Scholar], [Publisher]

[27] S Bashir *et al.*, Fundamental Concepts of hydrogels: Synthesis, properties, and their applications, *Polymers*, **2022**, *12*, 2702. [Crossref], [Google Scholar], [Publisher]

[28] Y. Wang *et al.*, Cellulose hydrogel coated nanometer zero-valent iron intercalated montmorillonite (CH-MMT-nFe0) for enhanced reductive removal of Cr(VI): Characterization, performance, and mechanisms, *Journal of Molecular Liquids*, **2022**, *347*, 118355. [Crossref], [Google Scholar], [Publisher]

[29] W. Hu, Z. Wang, Y. Xiao, S. Zhang, J. Wang, Advances in crosslinking strategies of biomedical hydrogels, *Biomaterials Science*, **2019**, *7*, 843-855. [Crossref], [Google Scholar], [Publisher]

[30] Q. Zhou, L. Dong, J. Wu, Y. Shi, X. Feng, X. Lu, J. Zhu, L. Mu, Versatile ionic gel driven by

dual hydrogen bond networks: Toward advanced lubrication and self-healing, *ACS Applied Polymer Materials*, **2021**, *3*, 5932-5941. [Crossref], [Google Scholar], [Publisher]

[31] S.D. Palanivelu, N.A.Z. Armir, A. Zulkifli, A.H.A. Hair, K.M. Salleh, K. Lindsey, M.H. Che-Othman, S. Zakaria, Hydrogel application in urban farming: Potentials and limitations-A review, *Polymers*, **2022**, *14*, 2590. [Crossref], [Google Scholar], [Publisher]

[32] Y.P. Timilsena, T.O. Akanbi, N. Khalid, B. Adhikari, C.J. Barrow, Complex coacervation: Principles, mechanisms and applications in microencapsulation, *International Journal of Biological Macromolecules*, **2019**, *121*, 1276-1286. [Crossref], [Google Scholar], [Publisher]

[33] Z. Xu *et al.*, Crosslinking effect of dialdehyde cholesterol modified starch nanoparticles on collagen hydrogel, *Carbohydrate Polymers*, **2022**, *285*, 119237. [Crossref], [Google Scholar], [Publisher]

[34] K.L.M. Taaca, E.I. Prieto, M.R. Vasquez, Current trends in biomedical hydrogels: From traditional crosslinking to plasma-assisted synthesis, *Polymers*, **2022**, *14*, 2560. [Crossref], [Google Scholar], [Publisher]

[35] J. M. Dodda *et al.*, Biocompatible hydrogels based on chitosan, cellulose/starch, PVA and PEDOT:PSS with high flexibility and high mechanical strength, *Cellulose*, **2022**, *29*, 6697– 6717. [Crossref], [Google Scholar], [Publisher]

[36] M.M. Elsayed, Hydrogel preparation technologies: relevance kinetics, thermodynamics and scaling up aspects, *Journal of Polymers and the Environment*, **2019**, *27*, 871–891. [Crossref], [Google Scholar], [Publisher]

[37] A.T. Gubaidullin, A.O. Makarova, S.R. Derkach, N.G. Voron'ko, A.I. Kadyirov, S.A. Ziganshina, V.V. Salnikov, O.S. Zueva, Y.F. Zuev, Modulation of molecular structure and mechanical properties of κ -carrageenan-gelatin hydrogel with multi-walled carbon nanotubes, *Polymers*, **2022**, *14*, 2346. [Crossref], [Google Scholar], [Publisher]

[38] S.F. Mohamad, V. Aguié-Béghin, B. Kurek, X. Coqueret, Radiation-induced graft polymerization of *N*-isopropyl acrylamide onto microcrystalline cellulose: Assessing the efficiency of the peroxidation method, *Radiation Physics and Chemistry*, **2022**, *194*, 110038. [Crossref], [Google Scholar], [Publisher]

[39] Y. Bao, N. Paunović, J.-C. Leroux, Challenges and opportunities in 3D printing of biodegradable medical devices by emerging photopolymerization techniques, *Advanced Functional Materials*, **2022**, *32*, 2109864. [Crossref], [Google Scholar], [Publisher]

[40] L. Pierau, C. Elian, J. Akimoto, Y. Ito, S. Caillol, D.-L. Versace, Bio-sourced monomers and cationic photopolymerization-The green combination towards eco-friendly and non-toxic materials, *Progress in Polymer Science*, **2022**, *127*, 101517. [Crossref], [Google Scholar], [Publisher]

[41] H.T. Hoang *et al.*, Dual cross-linked chitosan/alginate hydrogels prepared by Nb-Tz 'click' reaction for pH responsive drug delivery, *Carbohydrate Polymers*, **2022**, *288*, 119389. [Crossref], [Google Scholar], [Publisher]

[42] Y. Liu, H. Wei, S. Li, G. Wang, T. Guo, H. Han, Facile fabrication of semi-IPN hydrogel adsorbent based on quaternary cellulose via amino-anhydride click reaction in water, *International Journal of Biological Macromolecules*, **2022**, *207*, 622-634. [Crossref], [Google Scholar], [Publisher]

[43] X. Li, Y. Xiong, Application of 'click' chemistry in biomedical hydrogels, *ACS Omega*, **2022**, *7*, 36918–36928. [Crossref], [Google Scholar], [Publisher]

[44] a) D. Jankovič, M. Virant, M. Gazvoda, Copper-catalyzed azide-alkyne cycloaddition of hydrazoic acid formed in Situ from sodium azide affords 4-Monosubstituted-1,2,3-Triazoles, *The Journal of Organic Chemistry*, **2022**, *87*, 4018-4028. [Crossref], [Google Scholar], [Publisher] b) H.S. Lihumis, Z.A. Al Talebi, S.H. Shanan, Review on role alkyne and azide building blocks for click chemistry in organic synthesis and their application, *Asian* 2023, Volume 5, Issue 2

Journal of Green Chemistry, **2022**, *6*, 68-87. [Crossref], [Google Scholar], [Publisher]

[45] A. El Idrissi *et al.*, Synthesis of ureacontaining sodium alginate-g-poly(acrylic acidco-acrylamide) superabsorbent-fertilizer hydrogel reinforced with carboxylated cellulose nanocrystals for efficient water and nitrogen utilization, Journal of Environmental Chemical Engineering, **2022**, *10*, 108282. [Crossref], [Google Scholar], [Publisher]

[46] S. Ariaeenejad, E. Hosseini, E. Motamedi, A.A. Moosavi-Movahedi, G.H. Salekdeh, Application of carboxymethyl cellulose-*q*poly(acrylic acid-co-acrylamide) hydrogel sponges for improvement of efficiency, reusability and thermal stability of a recombinant xylanase, Chemical Engineering Journal, 2019, 375, 122022. [Crossref], [Google Scholar], [Publisher]

[47] A. Olad, J. Aghayan, H. Gharekhani, M. Akbarzadeh, Carboxymethyl cellulose-based semi-IPN hydrogel nanocomposite with improved physicochemical and mechanical properties, *Journal of Polymer Research*, **2022**, *29*, 460. [Crossref], [Google Scholar], [Publisher]

[48] J. Xiang, L. Shen, Y. Hong, Status and future scope of hydrogels in wound healing: Synthesis, materials and evaluation, *European Polymer Journal*, **2020**, *130*, 109609. [Crossref], [Google Scholar], [Publisher]

[49] P. Kaur *et al.*, Waste to high-value products: The performance and potential of carboxymethylcellulose hydrogels via the circular economy, *Cellulose*, **2023**. [Crossref], [Google Scholar], [Publisher]

[50] G. Hayes, M. Laurel, D. MacKinnon, T. Zhao, H. A. Houck, C. R. Becer, Polymers without petrochemicals: Sustainable routes to conventional monomers, *Chemical Reviews*, **2022**. [Crossref], [Google Scholar], [Publisher]

[51] S. Sethi *et al.*, Biopolymer starch-gelatin embedded with silver nanoparticle–based hydrogel composites for antibacterial application, *Biomass Conversion and Biorefinery*,

Journal of Chemical Reviews

2022, *12*, 5363-5384. [Crossref], [Google Scholar], [Publisher]

[52] B.L. Tagliapietra, L.A. Borges, N.L.B. Ferreira, M.T.P.S. Clerici, Seaweed as a potential new source for starch, produced in the sea: A short review, *Starch*, **2023**, *75*, 2200130. [Crossref], [Google Scholar], [Publisher]

[53] Y. Ren, T.Z. Yuan, C.M. Chigwedere, Y. Ai, A current review of structure, functional properties, and industrial applications of pulse starches for value-added utilization, *Comprehensive Reviews in Food Science and Food Safety*, **2021**, *20*, 3061-3092. [Crossref], [Google Scholar], [Publisher]

[54] Q. Chang, B. Zheng, Y. Zhang, H. Zeng, A comprehensive review of the factors influencing the formation of retrograded starch, International Iournal of Biological Macromolecules, 2021, 163-173. 186, [Crossref], [Google Scholar], [Publisher]

[55] O. Pulgarín, D. Larrea-Wachtendorff, G. Ferrari, Effects of the amylose/amylopectin content and storage conditions on corn starch hydrogels produced by high-pressure processing (HPP), Gels, **2023**, *9*, 87. [Crossref], [Google Scholar], [Publisher]

[56] L. Cheng *et al.*, Competitive reaction effect of vinyl acetate on preparation and characterization of thermosetting starch-based wood adhesives grafted by *N*-methylol acrylamide, *International Journal of Adhesion and Adhesives*, **2023**, *121*, 103297. [Crossref], [Google Scholar], [Publisher]

[57] X. Liu *et al.*, Synthesis of starch-based flocculant by multi-component grafting copolymerization and its application in oily wastewater treatment, *Journal of Applied Polymer Science*, **2023**, *140*, e53356. [Crossref], [Google Scholar], [Publisher]

[58] L. Qi, Y. Zhou, Z. Luo, Q. Gao, Y.-C. Shi, Facile synthesis of lipase-loaded starch nanoparticles as recyclable biocatalyst in Pickering interfacial systems, *Carbohydrate Polymers*, **2023**, *299*, 120203. [Crossref], [Google Scholar], [Publisher]

[59] Q. Zhang *et al.*, Physicochemical properties and antibacterial activity of polylactic acid/starch acetate films incorporated with chitosan and tea polyphenols, *Polymer Bulletin*, **2023**. [Crossref], [Google Scholar], [Publisher]

[60] R.J. Moon, A. Martini, J. Nairn, J. Simonsenf, J. Youngblood, Cellulose nanomaterials review: structure, properties, and nanocomposites, *Chemical Society Reviews*, **2011**, *40*, 3941-3994. [Crossref], [Google Scholar], [Publisher]

[61] A. Atta, B.M. Alotaibi, M.M. Abdelhamied, Structural characteristics and optical properties of methylcellulose/polyaniline films modified by low energy oxygen irradiation, *Inorganic Chemistry Communications*, **2022**, *141*, 109502. [Crossref], [Google Scholar], [Publisher]

[62] Y. Fu, L. Yang, M. Zhang *et al.* Recent advances in cellulose-based polymer electrolytes, *Cellulose*, **2022**, *29*, 8997-9034. [Crossref], [Google Scholar], [Publisher]

[63] D. Filip *et al.*, Hydroxypropyl cellulose/pluronic-based composite hydrogels as biodegradable mucoadhesive scaffolds for tissue engineering, *Gels*, **2022**, *8*, 519. [Crossref], [Google Scholar], [Publisher]

[64] J.D. Dos Santos Carvalho, R.S. Rabelo, M.D. Hubinger, Thermo-rheological properties of chitosan hydrogels with hydroxypropyl methylcellulose and methylcellulose, International of Biological Journal Macromolecules, 2022, 209, 367-375. [Crossref], [Google Scholar], [Publisher]

[65] Y.S. Abdullaevich, Y.K. Ergashovich, S.A. Abdukhalilovich, G.I.S. o'g'li, Synthesis and characterization of sodiumcarboxymethylcellulose from cotton, powder, microcrystalline and nanocellulose, *Polymer Engineering & Science*, **2022**, *62*, 677-686. [Crossref], [Google Scholar], [Publisher]

[66] Kassem *et al.*, Biodegradable all-cellulose composite hydrogel as eco-friendly and efficient coating material for slow-release MAP fertilizer, *Progress in Organic Coatings*, **2022**, *162*, 106575. [Crossref], [Google Scholar], [Publisher] [67] M. Yildirim-Yalcin, F. Tornuk, O.S. Toker, Recent advances in the improvement of carboxymethyl cellulose-based edible films, *Trends in Food Science & Technology*, **2022**, *129*, 179-193,. [Crossref], [Google Scholar], [Publisher]

[68] A. Derakhshani, S. Hesaraki, N. Nezafati, M. Azami, Wound closure, angiogenesis and antibacterial behaviors of tetracalcium phosphate/hydroxyethyl cellulose/hyaluronic acid/gelatin composite dermal scaffolds, *Journal of Biomaterials Science, Polymer Edition*, **2022**, *33*, 605-626. [Crossref], [Google Scholar], [Publisher]

[69] H. Kolya, C.-W. Kang, Synthesis of starchbased smart hydrogel derived from rice-cooked wastewater for agricultural use, *International Journal of Biological Macromolecules*, **2023**, *226*, 1477-1489. [Crossref], [Google Scholar], [Publisher]

[70] S. Li, S. Hernandez, N. Salazar, Biopolymerbased hydrogels for harvesting water from humid air: A review, *Sustainability*, **2023**, *15*, 848. [Crossref], [Google Scholar], [Publisher]

[71] S. Wang *et al.*, Recent advances and future challenges of the starch-based bio-composites for engineering applications, *Carbohydrate Polymers*, **2023**, *307*, 120627. [Crossref], [Google Scholar], [Publisher]

[72] T. Wang *et al.*, The effects of pH and iron ions on the mechanical properties of pea starch hydrogels, *International Journal of Biological Macromolecules*, **2023**, *224*, 1228-1235. [Crossref], [Google Scholar], [Publisher]

[73] N. Li *et al.*, Robust cellulose-based hydrogel marbles with excellent stability for gas sensing, *Carbohydrate Polymers*, **2023**, *306*, 120617. [Crossref], [Google Scholar], [Publisher]

[74] K. Yang *et al.*, A novel injectable and selfbiodegradable poly(aspartic acid) hydrogel, *Materials & Design*, **2023**, *226*, 111662. [Crossref], [Google Scholar], [Publisher]

[75] X. Li *et al.*, A cellulose-based interpenetrating network hydrogel electrolyte for flexible solid-state supercapacitors,

Cellulose, **2023**, *30*, 2399-2412. [Crossref], [Google Scholar], [Publisher]

[76] V. Tyagi, A. Thakur, Carboxymethyl cellulose-polyvinyl alcohol based materials: A review, *Materials Today: Proceedings*, **2023**. [Crossref], [Google Scholar], [Publisher]

[77] H. Shaghaleh, Y. Alhaj Hamoud, X. Xu, S. Wang, H. Liu, A pH-responsive/sustained release nitrogen fertilizer hydrogel based on aminated cellulose nanofiber/cationic copolymer for application in irrigated neutral soils, *Journal of Cleaner Production*, **2022**, *368*, 133098. [Crossref], [Google Scholar], [Publisher]

[78] R.R. Mohamed, M.E. Fahim, S.M.A. Soliman, Development of hydrogel based on Carboxymethyl cellulose/poly(4-vinylpyridine) for controlled releasing of fertilizers, *BMC Chemistry*, **2022**, *16*, 52. [Crossref], [Google Scholar], [Publisher]

[79] A. Firmanda, F. Fahma, K. Syamsu, L. Suryanegara, K. Wood, Controlled/slow-release fertilizer based on cellulose composite and its impact on sustainable agriculture: review, *Biofuels, Bioproducts and Biorefining*, **2022**, *16*, 1909-1930. [Crossref], [Google Scholar], [Publisher]

[80] G. Dong *et al.*, Starch phosphate carbamate hydrogel based slow-release urea formulation with good water retentivity, *International Journal of Biological Macromolecules*, **2021**, *190*, 189-197. [Crossref], [Google Scholar], [Publisher]

[81] H.L. Abd El-Mohdy, H.M. Aly, Characterization, properties and antimicrobial activity of radiation-induced phosphoruscontaining PVA hydrogels, *Arabian Journal for Science and Engineering*, **2022**, *48*, 341-351. [Crossref], [Google Scholar], [Publisher]

[82] M. Mahinroosta, Z.J. Farsangi, A. Allahverdi, Z. Shakoori, Hydrogels as intelligent materials: A brief review of synthesis, properties and applications, *Materials Today Chemistry*, **2018**, *8*, 42–55. [Crossref], [Google Scholar], [Publisher] [83] D. Das, P. Prakash, P.K. Rout, S. Bhaladhare, Synthesis and characterization of superabsorbent cellulose-based hydrogel for agriculture application, *Starch*, **2021**, *73*, 1900284.[Crossref], [Google Scholar], [Publisher]

[84] S. Thakur *et al.*, Bentonite-based sodium alginate/ dextrin cross-linked poly (acrylic acid) hydrogel nanohybrids for facile removal of paraquat herbicide from aqueous solutions, *Chemosphere*, **2022**, *291*, 133002. [Crossref], [Google Scholar], [Publisher]

[85] Y. Liu, Sh. Li, Z. Wang, L. Wang, Ultrasound in cellulose-based hydrogel for biomedical use: From extraction to preparation, *Colloids and Surfaces B: Biointerfaces*, **2022**, *212*, 112368. [Crossref], [Google Scholar], [Publisher]

[86] a) B.S. Kaith, Rohit, R. Kumar, Psyllium polysaccharide-based hydrogels as smart biomaterials: Review, **Materials** Today: Proceedings, 2022, 53, 244-246. [Crossref], [Google Scholar], [Publisher] b) S.M.H. Hosseini, M.R. Naimi-Jamal, M. Hassani, Preparation and characterization of mebeverine hydrochloride niosomes as controlled release drug delivery system. Chemical Methodologies. 2022, 6, 591-603. [Crossref], [Google Scholar], [Publisher] c) F. Ghodsi, M. Shahraki, S. M. Habibi-Khorassani, N. Omidikia, M. Heidari Majd, Kinetic modeling on mitoxantrone release from hyaluronic MNP delivery Chemical а drug system, as Methodologies, 2021, 5, 30-34. [Crossref], [Google Scholar], [Publisher]

[87] R. Zhang *et al.*, Diversified antibacterial modification and latest applications of polysaccharide-based hydrogels for wound healthcare, *Applied Materials Today*, **2022**, *26*, 101396. [Crossref], [Google Scholar], [Publisher]

[88] L.P. da Silva, R.L. Reis, V.M. Correlo, A.P. Marques, Hydrogel-based strategies to advance therapies for chronic skin wounds, *Annual Review of Biomedical Engineering*, **2019**, *21*, 145-169. [Crossref], [Google Scholar], [Publisher]

[89] D.E. Ciolacu, D.M. Suflet, Cellulose-based hydrogels for medical/pharmaceutical applications, in *Biomass as Renewable Raw Material to Obtain Bioproducts of High-Tech Value*, **2018**, 401-439. [Crossref], [Google Scholar], [Publisher]

[90] Y. Liu, Sh. Li, Z. Wang, L. Wang, Ultrasound in cellulose-based hydrogel for biomedical use: From extraction to preparation, *Colloids and Surfaces B: Biointerfaces*, **2022**, *212*, 112368. [Crossref], [Google Scholar], [Publisher]

[91] A. Manzoor *et al.*, Recent insights into polysaccharide-based hydrogels and their potential applications in food sector: A review, *International Journal of Biological Macromolecules*, **2022**, *213*, 987-1006. [Crossref], [Google Scholar], [Publisher]

[92] F.J. Leyva-Jiménez *et al.*, Comprehensive review of natural based hydrogels as an upcoming trend for food packing, *Food Hydrocolloids*, **2023**, *135*, 108124. [Crossref], [Google Scholar], [Publisher]

[93] B.N. Dar, S.A. Mir, Emerging technologies for shelf-life enhancement of fruits, **2020**, CRC Press, New York. [Crossref], [Google Scholar], [Publisher]

[94] A. A. Oun, J.-W. Rhim, Preparation of multifunctional carboxymethyl cellulose-based films incorporated with chitin nanocrystal and grapefruit seed extract, *International Journal of Biological Macromolecules*, **2020**, *152*, 1038-1046. [Crossref], [Google Scholar], [Publisher]

[95] Q. Luo, Y. Zhang, Y. Zhou, S.G. Liu, W. Gao, X. Shi, Portable functional hydrogels based on silver metallization for visual monitoring of fish freshness, *Food Control*, **2021**, *123*, 107824. [Crossref], [Google Scholar], [Publisher]

[96] Q. Luo, Y. Zhang, Y. Zhou, S. G. Liu, W. Gao, X. Shi, Portable functional hydrogels based on silver metallization for visual monitoring of fish freshness, *Food Control*, **2021**, *123*, 107824. [Crossref], [Google Scholar], [Publisher]

[97] N. Grishkewich, N. Mohammed, J. Tang, K. C. Tam, Recent advances in the application of cellulose nanocrystals, *Current Opinion in Colloid & Interface Science*, **2017**, *29*, 32-45. [Crossref], [Google Scholar], [Publisher] [98] A. Pandey, P. Pandey, O.P. Pandey, N.K. Shukla, Fabrication of potentiometric cholesterol biosensor by crosslinking of cholesterol oxidase and carbon nanotubes modified cellulose acetate membrane, *Sensor Letters*, **2016**, *14*, 102-108. [Crossref], [Google Scholar], [Publisher]

[99] R.A. Batista *et al.*, Hydrogel as an alternative structure for food packaging systems, *Carbohydrate Polymers*, **2019**, *205*, 106-116. [Crossref], [Google Scholar], [Publisher]

[100] E. Benito-Peña *et al.*, Molecularly imprinted hydrogels as functional active packaging materials, *Food Chemistry*, **2016**, *190*, 487–494. [Crossref], [Google Scholar], [Publisher]

[101] Q. Zheng, Y. Tian, F. Ye, Y. Zhou, G. Zhao, Fabrication and application of starch-based aerogel: Technical strategies, *Trends in Food Science & Technology*, **2020**, *99*, 608–620. [Crossref], [Google Scholar], [Publisher]

[102] C. Cui *et al.*, Recent advances in the preparation, characterization, and food application of starch-based hydrogels, *Carbohydrate Polymers*, **2022**, *291*, 119624. [Crossref], [Google Scholar], [Publisher]

[103] H.M.H. Abou El-Naga, S.A. El-Hashash, E.M. Yasen, S. Leporatti, N.A.N. Hanafy, Starchbased hydrogel nanoparticles loaded with polyphenolic compounds of moringa oleifera henatoprotective activity

leaf extract have hepatoprotective activity in bisphenol a-induced animal models, *Polymers*, **2022**, *14*, 2846. [Crossref], [Google Scholar], [Publisher]

[104] H. Zhang, F. Zhang, R. Yuan, Applications of natural polymer-based hydrogels in the food industry, *Hydrogels Based on Natural Polymers*, **2020**, 357-410. [Crossref], [Google Scholar], [Publisher]

[105] M. Lei, F.-C. Jiang, J. Cai, S. Hu, R. Zhou, G. Liu, *et al.*, Facile microencapsulation of olive oil porous starch granules: Fabrication, in characterization, and oxidative stability. International Journal of Biological Macromolecules, 2018, 111, 755-761 [Crossref], [Google Scholar], [Publisher]

[106] J.J.G. da Costa Neto, T.L.M. Gomes, T.F. Justo, K.S. Pereira, P.F.F. Amaral, M.H.M. Rocha Leao, *et al.*, Microencapsulation of tiger nut milk by lyophilization: Morphological characteristics, shelf life and microbiological stability, *Food Chemistry*, **2019**, *284*, 133–139. [Crossref], [Google Scholar], [Publisher]

[107] M. Mehran, S. Masoum, M. Memarzadeh, Improvement of thermal stability and antioxidant activity of anthocyanins of Echium amoenum petal using maltodextrin/modified combination wall material. starch as International Journal of Biological Macromolecules, 2020, 148, 768-776. [Crossref], Google Scholar], [Publisher]

Copyright © 2023 by SPC (<u>Sami Publishing Company</u>) + is an open access article distributed under the Creative Commons Attribution License(CC BY) license (<u>https://creativecommons.org/licenses/by/4.0/</u>), which permits unrestricted use, distribution, and reproduction in any medium, provided the original work is properly cited.